Independent School District 196 Rosemount-Apple Valley-Eagan Public Schools







INDEPENDENT SCHOOL DISTRICT 196

Rosemount-Apple Valley-Eagan Public Schools Educating our students to reach their full potential

School Board

Jackie MagnusonChairpersonJoel AlbrightVice ChairpersonArt CoulsonTreasurerSachin IsaacsClerkCraig AngrimsonDirectorMike RoseenDirectorCory JohnsonDirector

Superintendent's Cabinet

Mary Kreger Superintendent Khia Brown **Director of Community Education General Counsel** Jill Coyle Janet Fimmen **Director of Special Education** Michael Bolsoni **Director of Secondary Education** Tom Pederstuen **Director of Human Resources** Sally Soliday Director of Elementary Education **Director of Finance and Operations** Mark Stotts Tony Taschner **Director of Communications** Steve Troen Director of Teaching and Learning Virgil Jones Director of Equity and Inclusion

Finance Department

Christopher Onyango-Robshaw

Adam Lloyd

Danny DuChene

Coordinator of Finance

Controller


Manager of Financial Systems



2021-22 Capital Expenditure Report


Table of Contents

9	t Message
1	t Summary & School Allocations
	uilding-level Plans
	manig rever rians
	Park Elementary School
1	ood Elementary School
1	nd Path Elementary School
2	ake Elementary School
2	Park Elementary School
2	r Hills Elementary School
2	leaf Elementary School
2	nd Elementary School
2	view Elementary School
2	dge Elementary School
2	ew Elementary School
2	ood Elementary School
2	ne Elementary School
3	nount Elementary School
	on Park Elementary School
3	view Elementary School
3	as Lake Elementary School
3 	iew Elementary School
3	land Elementary School
3	Hawk Middle School
3 	a Hills Middle School
3 	Ridge Middle School
3	nount Middle School
4	Highlands Middle School
4	Middle School
4	Valley High School
4	High School
4	ew High School
4 5	nount High School earning Center
5	a Ridge
5	l of Environmental Studies
	of Environmental Studies
	istrict-level Plans
5	istrative & Instructional Technology & Telecommunications
5	nstruments
5	ng/Classroom Leases
5	gency for Schools
6	gency for Unplanned Expenses
6	ulum Materials
6	t Support Departments
6	Maintenance/Special Projects
6	rd, Infinite Campus, & Sourcewell Licenses



Section I

Capital Expenditure Information



INDEPENDENT SCHOOL DISTRICT 196

Rosemount-Apple Valley-Eagan Public Schools Educating our students to reach their full potential

TO: District 196 School Board

Mary Kreger, Superintendent

FROM: Mark Stotts, Director of Finance & Operations

Christopher Onyango-Robshaw, Coordinator of Finance

DATE: April 12, 2021

SUBJECT: 2021-22 Capital Expenditure Budget

This report summarizes the preliminary capital expenditure budget for the 2021-22 fiscal year. We are recommending approval of this budget at the school board meeting on April 12.

While the complete preliminary budget for all of the district's funds will be prepared for the School Board's action in June, development of the capital expenditure budget follows an expedited schedule to accommodate the long lead-time required for the completion of projects and timely delivery of equipment purchases before the start of school in September.

Budget Process

This capital expenditure budget incorporates the guidelines presented to the School Board on February 8, 2021. The guidelines showed the estimated expenditures in various broad categories including the amount to be allocated to schools. Since February, district staff has worked to define the specific items and projects to be purchased in each category and by each school. This budget report summarizes these items and projects.

Resources Available

Primary revenue sources include state aids and local property tax levies, each of which is determined by formulas and rules in state law. For presentation the resources are grouped into two broad categories: 1) operating capital revenue (state aid and tax levy), including lease levy funds (tax levy), and 2) Long Term Facilities Maintenance (LTFM). The following table summarizes the 2019-20 activity:

	Operating Capital	Maintenance
Estimated Resources	11,862,141	12,197,761
Proposed Appropriations	10,623,265	11,900,000
Anticipated Fund Balance	1,238,876	297,761

The remainder of this budget summarizes priorities recommended in each of the funding categories

- Administrative and instructional technology and telecommunications \$1,044,000 for firewall/filtering maintenance, Qualtrics research software, software licensing fees and emergency needs;
- Districtwide band instruments \$150,000 for districtwide band instruments;
- Curriculum materials \$3,283,414 for textbooks within multiple disciplines, formative assessment tools, online teaching and learning resources, and media resources
- District support departments \$807,664 for various projects identified by district departments, including central receiving, district print shop, facilities and grounds, technology, and transportation;
- Capital contingency for schools \$30,000 to cover unforeseen or emergency capital needs at the schools;
- Building/classroom/equipment leases \$3,571,590 for expenses funded through the lease levy and equipment lease purchases, including the ice arena and turf projects lease levies;
- Major maintenance/special projects \$280,018 for various equipment needs throughout the district, including mowers, card reader and video security enhancements, facility enhancements, custodial equipment, and other items;
- Total school building allocation \$1,256,579 total allocation to be split between schools and budgeted for each site, which includes \$4,000 for the Band for All program
- Contingency for unforeseen expenditures \$200,000 for general contingency needs.

INDEPENDENT SCHOOL DISTRICT 196

Rosemount-Apple Valley-Eagan Public Schools Educating our students to reach their full potential

2021-22 Capital Expenditure Report


Budget Summary

· · · · · · · · · · · · · · · · · · ·	G CAPITAL	
		Recommended
	Summary of Requested Expenditures	Amounts
	Administrative & Instructional Tech. & Telecom.	1,044,000
	Band Instruments - Districtwide	150,000
5,031,715	Curriculum Materials & Media Resources	3,283,414
	District Support Departments	807,664
	Capital Contingency for Schools	30,000
	Building & Equipment Leases	3,331,718
	Leases Levy - Ice Arena	239,872
	Major Maintenance/Special Projects	280,018
	School Building Allocation	1,256,579
	Contingency for Unplanned Expenses	200,000
2,166,125		
3,690,361		
1,447		
5,857,932	Subtotal - Expenditures	10,623,265
972,494	Reserves	1,238,876
	Total Operating Capital	
11,862,141	Expenditures & Reserves	11,862,141
	2,166,125 3,690,361 1,447 5,857,932 972,494	Administrative & Instructional Tech. & Telecom. Band Instruments - Districtwide Curriculum Materials & Media Resources District Support Departments Capital Contingency for Schools Building & Equipment Leases Leases Levy - Ice Arena Major Maintenance/Special Projects School Building Allocation Contingency for Unplanned Expenses 2,166,125 3,690,361 1,447 5,857,932 972,494 Subtotal - Expenditures Reserves Total Operating Capital

LONG	S TERM FACI	LITIES MAINTENANCE	
Available Funds		Summary of Expenditures	Recommended Amounts
Available fullus		Summary of Experiences	Ambunts
State Aid		Health & Safety	925,000
Long Term Facilities Maintenance Aid	4,094,167	Building Envelope	1,000,000
-		Building Hardware and Equipment	1,200,000
		Electrical	300,000
		Interior Surfaces	1,500,000
		Mechanical Systems	2,000,000
		Plumbing	200,000
		Professional Services and Salary	425,000
Levy		Roof Systems	2,500,000
Long Term Facilities Maintenance Levy	8,105,733	Site Projects	1,800,000
		Accessibility	50,000
Prior Year Levy Adjustments	(228,567)		
Subtotal - Levy	7,877,166	Subtotal - Expenditures	11,900,000
Estimated Fund Balance, 6/30/2021	226,428	Reserves	297,761
Total Long Term Facilities Maintenance		Total Long Term Facilities Maintenance	
Funds Available	12,197,761	Expenditures & Reserves	12,197,761


				ing Pupil Units	ormula Us	location F	Al		
Adjusted Allocation		\$6,500 Minimum Test	Addition For Age Factor	\$1,100,000 Allocation using Pupil Units	Portion of Pupil Units	WADM	Total ADM	NY Proj Enroll	School
149,030		149,030	31,662	117,368	0.107	3,874.5	2,583	2,524	RHS
104,950		104,950	22,297	82,653	0.075	2,728.5	1,819	1,774	AVHS
97,648		97,648	, -	97,648	0.089	3,223.5	2,149	2,109	EHS
105,236		105,236	-	105,236	0.096	3,474.0	2,316	2,275	EVHS
15,949		15,949	-	15,949	0.014	526.5	351	351	SES
6,500		6,500	-	6,500	0.004	144.5	101	0	DR
6,500		6,500	-	6,500	0.005	199.5	133	133	ALC
65,847	3	65,848	13,990	51,858	0.047	1,711.9	1,249	1,229	RMS
55,935	5	55,935	11,884	44,051	0.040	1,454.2	1,062	1,039	VMS
65,482	<u>.</u>	65,482	13,912	51,570	0.047	1,702.4	1,244	1,207	SHMS
49,028		49,028	-	49,028	0.045	1,618.5	1,179	1,156	DHMS
36,778	3	36,778	-	36,778	0.033	1,214.1	891	856	BHMS
43,091		43,091	-	43,091	0.039	1,422.5	1,039	1,004	FRMS
30,114	ŀ	30,114	6,398	23,716	0.022	782.9	756	738	RE
17,328	3	17,328	3,681	13,647	0.012	450.5	434	406	NV
17,697	3	17,698	3,760	13,938	0.013	460.1	445	414	WV
26,098	3	26,098	5,545	20,553	0.019	678.5	655	612	SV
31,645	5	31,645	6,723	24,922	0.023	822.7	795	768	PV
28,094	5	28,095	5,969	22,126	0.020	730.4	705	691	DP
32,337	1	32,337	6,870	25,467	0.023	840.7	813	788	GL
30,025	5	30,025	6,379	23,646	0.021	780.6	759	738	CP
22,817	1	22,817	4,848	17,969	0.016	593.2	577	551	TL
23,786	5	23,786	-	23,786	0.022	785.2	761	734	EP
28,629		28,629	6,082	22,547	0.020	744.3	718	679	HL
18,515	5	18,515	-	18,515	0.017	611.2	590	562	DW
22,616	5	22,616	-	22,616	0.021	746.6	722	696	WL
17,642	2	17,642	-	17,642	0.016	582.4	563	546	PW
18,085	5	18,085	-	18,085	0.016	597.0	576	545	SP
17,815	5	17,815	-	17,815	0.016	588.1	571	545	OR
21,447	<u>'</u>	21,447	-	21,447	0.019	708.0	683	676	GH
21,144	H	21,144	-	21,144	0.019	698.0	674	643	RP
24,770		24,770	-	24,770	0.023	817.7	791	761	EL
485,814	\$	485,814	\$ 53,960 \$	431,854	0.3902	14,171	9,452	9,166	High & DR
316,160	\$	316,161	\$ 39,785 \$	276,376	0.2513	9,124	6,664	6,491	Middle
450,604		450,606	\$ 56,255 \$	394,351	0.3585	13,018	12,588	12,093	Elementary
1,252,578.00		1,252,581	\$ 150,000 \$	1,102,579	1.0000	36,312.70	28,704	27,750	Totals

Data from Facilities Age and Square Footage Report (ED-2051-10) District Owned Schools and Facilities								
WADM	School	Bldg. Sq. Ft.	Bldg. Avg.	Bldg. Sq. Ft. X Age	Age Test	% of Total	_	Factor t. Amount
3,875	RHS	414,998	45.52	18,890,709	3,875	21.11%		31,662
2,729	AVHS	370,234	41.08	15,209,213	2,729	14.86%		22,297
3,224	EHS	382,970	29.51	11,301,445	0	0.00%		-
3,474	EVHS	338,242	24.00	8,117,808	0	0.00%		-
145	DR	50,338	24.00	1,208,112	0	0.00%		-
200	ALC	27,659	15.00	414,885	0	0.00%		-
1,712	RMS	173,796	55.30	9,610,919	1,712	9.33%		13,990
1,454	VMS	192,198	46.21	8,881,470	1,454	7.92%		11,884
1,702	SHMS	165,735	40.59	6,727,184	1,702	9.27%		13,912
1,619	DHMS	223,560	32.00	7,153,920	0	0.00%		-
1,214	BHMS	198,534	27.00	5,360,418	0	0.00%		-
1,423	FRMS	197,014	25.00	4,925,350	0	0.00%		-
783	RE	76,251	47.59	3,628,785	783	4.27%		6,398
451	NV	67,743	51.84	3,511,797	451	2.45%		3,681
460	WV	71,678	50.33	3,607,554	460	2.51%		3,760
679	SV	75,391	44.79	3,376,763	679	3.70%		5,545
823	PV	95,430	38.04	3,630,157	823	4.48%		6,723
730	DP	83,780	42.35	3,548,083	730	3.98%		5,969
841	GL	88,130	39.63	3,492,592	841	4.58%		6,870
781	CP	79,178	36.83	2,916,126	781	4.25%		6,379
593	TL	69,912	38.97	2,724,471	593	3.23%		4,848
785	EP	94,876	34.18	3,242,862	0	0.00%		-
744	HL	85,497	35.00	2,992,395	744	4.05%		6,082
611	DW	80,741	32.63	2,634,579	0	0.00%		-
747	WL	83,724	31.72	2,655,725	0	0.00%		-
582	PW	85,328	30.46	2,599,091	0	0.00%		-
597	SP	83,936	30.68	2,575,156	0	0.00%		-
588	OR	86,896	27.94	2,427,874	0	0.00%		_
708	GH	85,167	26.49	2,256,074	0	0.00%		_
698	RP	88,784	25.58	2,271,095	0	0.00%		_
818	EL	84,600	4.00	338,400	0	0.00%		-
35,786		4,302,320		152,231,010	18,355.40	100.00%	\$	150,000
			34.65 34.18	Average Median				



Section II

Building Level Plans



ISD 196 - Rosemount - Apple Valley - Eagan 2021-22 Preliminary Budget

Cedar Park Elementary Capital Budget

apital Expenditures Summary		
Building Acquisition/Improvements	05 E 112 850 302 520 000	\$6,35
School Administration ES Technology Hardware Rental	05 E 112 050 302 380 000	\$1,80
School Administration ES Non-Instr Technology Devices	05 E 112 050 302 465 000	\$6,10
General Education Equipment	05 E 112 203 302 530 000	\$7,90
Media Center Resources	05 E 112 620 302 470 000	\$6,02
Health Services Equipment	05 E 112 720 302 530 000	\$70
Building Equipment	05 E 112 850 302 530 000 Total Capital Expenditures:	\$1,14
apital Expenditures Detail	Total Capital Experiorures.	\$30,025
	000	
Building Acquisition/Improvements - 05 E 112 850 302 520 Double-sided Pole Banner & Hardware	000	\$1,168
Atrium Banners & Hardware		\$3,488
Graphics Installation		\$1,700
·	_	\$6,356
School Administration ES Technology Hardware Rental - 0	5 E 112 050 302 380 000	
Copier Lease		\$1,800
		\$1,800
School Administration ES Non-Instr Technology Devices -	05 E 112 050 302 465 000	
2 TechLogic Systems		\$4,000
14 Apple TVs for Classrooms		\$2,100
		\$6,100
General Education Equipment - 05 E 112 203 302 530 000		
2 Laminators, I to replace failing laminator in the workroom a	and 1 for the STEM lab	\$4,500
Ozobots Classroom (Set of 12)		\$1,500
Makerbot 3D Printer		\$1,900
		\$7,900
Media Center Resources - 05 E 112 620 302 470 000		***
Library Books for the Media Center		\$6,024
		\$6,024
Health Services Equipment - 05 E 112 720 302 530 000		
Omron Hem907XL- Digital BP Monitor & Rolling Stand		\$705
		\$705
Building Equipment - 05 E 112 850 302 530 000		A
Dewalt 20-Volt Drill Set		
		\$589
Dewalt 20-Volt Drill Set	Total Capital Expenditures:	\$551 \$589 \$1,140 \$30,025

ISD 196 - Rosemount - Apple Valley - Eagan 2021-22 Preliminary Budget

Deerwood Elementary Capital Budget

Capital Expenditures Summary		
Building Acquisition/Improvements	05 E 116 850 302 520 000	\$5,451
School Administration ES Technology Hardware Rental	05 E 116 050 302 380 000	\$2,750
School Administration Equipment	05 E 116 050 302 530 000	\$2,320
Instructional Technology Elementary Clerk (Salary & Benefits)	05 E 116 630 302 xxx 000	\$7,994
	Total Capital Expenditures:	\$18,515
Capital Expenditures Detail		
Building Acquisition/Improvements - 05 E 116 850 302 520 000		
Program Reader for the East Entry Door #31		\$1,500
Extend railing along sidewalk		\$3,951
		\$5,451
School Administration ES Technology Hardware Rental - 05 E	116 050 302 380 000	
Copier Lease	110 000 002 000 000	\$2,750
00p.01 20000		\$2,750
Cabaal Administration Familianant OF F 440 050 202 520 000		4 2,: 33
School Administration Equipment - 05 E 116 050 302 530 000		¢4 200
MacBook Pro Laptop iPad Pro		\$1,300 \$900
Apple Pencil for iPad Pro		\$900 \$120
Apple Felicii loi IFad Flo		
		\$2,320
Instructional Technology Elementary Clerk (Salary & Benefits)	- 05 E 116 630 302 xxx 000	
Tech Clerk		\$7,994
		\$7,994
	Total Capital Expenditures:	\$18,515

ISD 196 - Rosemount - Apple Valley - Eagan 2021-22 Preliminary Budget

Diamond Path Elementary Capital Budget

Capital Expenditures Summary		
Building Acquisition/Improvements School Administration ES Technology Hardware Rental General Education ES Technology Hardware Rental Instructional Technology Elementary Clerk (Salary & Benefits)	05 E 110 850 302 520 000 05 E 110 050 302 380 000 05 E 110 203 302 380 000 05 E 110 630 302 xxx 000	\$2,500 \$507 \$2,734 \$22,353
	Total Capital Expenditures:	\$28,094
Capital Expenditures Detail		
Building Acquisition/Improvements - 05 E 110 850 302 520 000		
Blinds for Media Center		\$2,500
		\$2,500
School Administration ES Technology Hardware Rental - 05 E	110 050 302 380 000	
Printer for Principal's Office		\$507
		\$507
General Education ES Technology Hardware Rental - 05 E 110	203 302 380 000	
Copier Lease		\$2,734
		\$2,734
Instructional Technology Elementary Clerk (Salary & Benefits)	- 05 E 110 630 302 xxx 000	
Technology Clerk Salary & Benefits		\$22,353
		\$22,353
	Total Capital Expenditures:	\$28,094

ISD 196 - Rosemount - Apple Valley - Eagan 2021-22 Preliminary Budget

East Lake Elementary Capital Budget

Capital Expenditures Summary		
School Administration ES Non-Instr Technology Devices	05 E 121 050 302 465 000	\$1,60
General Education ES Technology Hardware Rental	05 E 121 203 302 380 000	\$2,56
Software License Instruct Elem Ed	05 E 121 203 302 402 000	\$14,65
General Education Textbooks	05 E 121 203 302 460 000	\$3,00
General Education Equipment	05 E 121 203 302 530 000	\$2,95
	Total Capital Expenditures:	\$24,77
Capital Expenditures Detail		
School Administration ES Non-Instr Technology Devices	- 05 E 121 050 302 465 000	
Communication Radios (4)		\$1,60
		\$1,60
General Education ES Technology Hardware Rental - 05 E	- 121 203 302 380 000	
Copier Lease - Xerox Machine	1.2. 200 002 000 000	\$2,56
		\$2,569
Software License Instruct Elem Ed - 05 E 121 203 302 402	000	, ,
IXL Math Software License (Grades 3-5)	000	\$6,50
Dreambox Math Software License (Grades K-2)		\$8,15
Dreambox Matir Software License (Grades N-2)		\$14,65
		φ14,030
General Education Textbooks - 05 E 121 203 302 460 000		
Home Connections Math Workbooks (Grades 1-2)	<u> </u>	\$3,00
		\$3,000
General Education Equipment - 05 E 121 203 302 530 000		40,00
20110141 E440411011 E441P1110111 00 E 121 200 002 000		40,00
Playground Equipment Upgrades		,
· •		\$2,95 \$2,95

ISD 196 - Rosemount - Apple Valley - Eagan 2021-22 Preliminary Budget

Echo Park Elementary Capital Budget

apital Expenditures Summary		
Building Acquisition/Improvements	05 E 114 850 302 520 000	\$12,00
School Administration ES Non-Instr Technology Devices	05 E 114 050 302 465 000	\$2,78
General Education ES Technology Hardware Rental	05 E 114 203 302 380 000	\$3,00
Software License Instruct Elem Ed	05 E 114 203 302 402 000	\$2,00
General Education ES Instructional Technology Devices	05 E 114 203 302 466 000	\$3,00
Media Center Resources	05 E 114 620 302 470 000	\$1,00
	Total Capital Expenditures:	\$23,78
apital Expenditures Detail		
Building Acquisition/Improvements - 05 E 114 850 302 520	000	
Banners & School Signage		\$7,00
Paint in Gyms & Cafeteria		\$5,00
		\$12,00
School Administration ES Non-Instr Technology Devices -	05 E 114 050 302 465 000	
Administration Laptops, Monitors		\$2,78
		\$2,780
Seneral Education ES Technology Hardware Rental - 05 E	114 203 302 380 000	
Copier Rental		\$3,00
		\$3,000
Software License Instruct Elem Ed - 05 E 114 203 302 402 0	000	
SMART Licensing Fees		\$2,00
Sim was Ensured.		\$2,00
Seneral Education ES Instructional Technology Devices - (DE E 114 203 302 466 000	, ,
Laptops, document cameras, projectors	J3 E 114 203 302 400 000	\$3,00
Laptops, document cameras, projectors		\$3,00
		\$3,000
		.
Media Center Resources - 05 E 114 620 302 470 000 General Media Center Resources		\$1,00
Media Center Resources - 05 E 114 620 302 470 000 General Media Center Resources		\$1,00 \$1,00

ISD 196 - Rosemount - Apple Valley - Eagan 2021-22 Preliminary Budget

Glacier Hills Elementary Capital Budget

Capital Expenditures Summary		
General Education ES Technology Hardware Rental	05 E 164 203 302 380 000	\$2,830
Instructional Technology Elementary Clerk (Salary & Benefits)	05 E 164 630 302 xxx 000	\$18,617
	Total Capital Expenditures:	\$21,447
Capital Expenditures Detail		
General Education ES Technology Hardware Rental - 05 E 164	203 302 380 000	
GH Copier Lease		\$2,830
		\$2,830
Instructional Technology Elementary Clerk (Salary & Benefits)	- 05 E 164 630 302 xxx 000	
Technology Clerk Salary & Benefits		\$18,617
	_	\$18,617
	Total Capital Expenditures:	\$21,447

ISD 196 - Rosemount - Apple Valley - Eagan 2021-22 Preliminary Budget

Greenleaf Elementary Capital Budget

Capital Expenditures Summary		
Building Acquisition/Improvements	05 E 111 850 302 520 000	\$23,147
General Education ES Technology Hardware Rental	05 E 111 203 302 380 000	\$4,500
General Education Textbooks	05 E 111 203 302 460 000	\$1,690
Media Center Resources	05 E 111 620 302 470 000	\$3,000
	Total Capital Expenditures:	\$32,337
apital Expenditures Detail		
Building Acquisition/Improvements - 05 E 111 850 302 520	0 000	
Updated Furniture for Classrooms	, 500	\$23,147
·		\$23,147
General Education ES Technology Hardware Rental - 05 E	111 203 302 380 000	
Copier lease		\$4,500
·		\$4,500
General Education Textbooks - 05 E 111 203 302 460 000		
3rd grade Handwriting Books (130 books)		\$1,690
		\$1,690
Media Center Resources - 05 E 111 620 302 470 000		•
New Library Books		\$3,000
		\$3,000
	Total Capital Expenditures:	\$32,337

ISD 196 - Rosemount - Apple Valley - Eagan 2021-22 Preliminary Budget

Highland Elementary Capital Budget

Capital Expenditures Summary		
General Education ES Technology Hardware Rental	05 E 115 203 302 380 000	\$2,120
Instructional Technology Elementary Clerk (Salary & Benefits)	05 E 115 630 302 xxx 000	\$26,509
	Total Capital Expenditures:	\$28,629
Capital Expenditures Detail		
General Education ES Technology Hardware Rental - 05 E 115	203 302 380 000	
Xerox Machine Rental		\$2,120
		\$2,120
Instructional Technology Elementary Clerk (Salary & Benefits)	- 05 E 115 630 302 xxx 000	
31-Clerical 10 Month - Group III - Elem Tech		\$26,509
		\$26,509
	Total Capital Expenditures:	\$28.629

ISD 196 - Rosemount - Apple Valley - Eagan 2021-22 Preliminary Budget

Northview Elementary Capital Budget

Capital Expenditures Summary		
School Administration ES Technology Hardware Rental	05 E 106 050 302 380 000	\$3,000
School Administration ES Non-Instr Technology Devices	05 E 106 050 302 465 000	\$1,800
Instructional Technology Elementary Clerk (Salary & Benefits)	05 E 106 630 302 xxx 000	\$10,698
Building Equipment	05 E 106 850 302 530 000	\$1,830
	Total Capital Expenditures:	\$17,328
apital Expenditures Detail		
School Administration ES Technology Hardware Rental - 05 E	106 050 302 380 000	
Copier Lease		\$3,000
·		\$3,000
School Administration ES Non-Instr Technology Devices - 05 E	106 050 302 465 000	
Laptops for School Psychologist and Tech Clerk		\$1,800
		\$1,800
nstructional Technology Elementary Clerk (Salary & Benefits)	- 05 E 106 630 302 xxx 000	
Tech Clerk Salary and Benefits .3 FTE		\$10,698
		\$10,698
Building Equipment - 05 E 106 850 302 530 000		
2 Way Radios		\$1,830
•		\$1,830
	Total Capital Expenditures:	\$17,328

ISD 196 - Rosemount - Apple Valley - Eagan 2021-22 Preliminary Budget

Oak Ridge Elementary Capital Budget

Capital Expenditures Summary		
Building Acquisition/Improvements	05 E 120 850 302 520 000	\$10,760
School Administration ES Technology Hardware Rental	05 E 120 050 302 380 000	\$2,822
Building Equipment	05 E 120 850 302 530 000	\$4,233
	Total Capital Expenditures:	\$17,815
Capital Expenditures Detail		
Building Acquisition/Improvements - 05 E 120 850 302 520	000	
Living Wall Maintenance		\$6,260
Room 202 Wall Enclosure		\$4,500
		\$10,760
School Administration ES Technology Hardware Rental - 0	5 E 120 050 302 380 000	
Xerox Copier Lease		\$2,822
		\$2,822
Building Equipment - 05 E 120 850 302 530 000		
Lower level furniture, dividers, storage and library book bins		\$4,233
		\$4,233
	Total Capital Expenditures:	\$17,815

ISD 196 - Rosemount - Apple Valley - Eagan 2021-22 Preliminary Budget

Parkview Elementary Capital Budget

Capital Expenditures Summary		
Building Acquisition/Improvements	05 E 109 850 302 520 000	\$3,363
General Education ES Technology Hardware Rental	05 E 109 203 302 380 000	\$1,800
Media Center Resources	05 E 109 620 302 470 000	\$6,000
Instructional Technology Elementary Clerk (Salary & Benefits)	05 E 109 630 302 xxx 000	\$20,482
	Total Capital Expenditures:	\$31,645
Capital Expenditures Detail		
Building Acquisition/Improvements - 05 E 109 850 302 520 000		
Classroom storage carts for second grade classrooms 3 x \$500		\$1,500
Outdoor school signage for building		\$1,000
Landscaping improvements		\$863
		\$3,363
General Education ES Technology Hardware Rental - 05 E 109	203 302 380 000	
Copier Lease		\$1,800
·		\$1,800
Media Center Resources - 05 E 109 620 302 470 000		
Library books fiction and non-fiction		\$6,000
		\$6,000
Instructional Technology Floresystem Claul (Celeve C. Berestite) 05 F 400 C20 202 year 000	+ -,•••
Instructional Technology Elementary Clerk (Salary & Benefits) - U5 E 1U9 63U 3U2 XXX UUU	¢20, 402
Technology Clerk Salary & Benefits		\$20,482
		\$20,482
	Total Capital Expenditures:	\$31,645

ISD 196 - Rosemount - Apple Valley - Eagan 2021-22 Preliminary Budget

Pinewood Elementary Capital Budget

Capital Expenditures Summary		
Building Acquisition/Improvements	05 E 118 850 302 520 000	\$8,527
School Administration ES Technology Hardware Rental	05 E 118 050 302 380 000	\$2,971
Instructional Technology Elementary Clerk (Salary & Benefits)	05 E 118 630 302 xxx 000	\$6,144
	Total Capital Expenditures:	\$17,642
Capital Expenditures Detail		
Building Acquisition/Improvements - 05 E 118 850 302 520 000		
Conference Room Wall Addition		\$7,277
Electrical for Upper Computer Lab		\$1,250
		\$8,527
School Administration ES Technology Hardware Rental - 05 E	118 050 302 380 000	
Xerox Copier Lease		\$2,971
		\$2,971
Instructional Technology Elementary Clerk (Salary & Benefits)	- 05 E 118 630 302 xxx 000	
Technology Clerk		\$6,144
		\$6,144
	Total Capital Expenditures:	\$17,642

ISD 196 - Rosemount - Apple Valley - Eagan 2021-22 Preliminary Budget

Red Pine Elementary Capital Budget

Capital Expenditures Summary		
General Education ES Technology Hardware Rental	05 E 165 203 302 380 000	\$4,960
Instructional Technology Elementary Clerk (Salary & Benefits)	05 E 165 630 302 xxx 000	\$16,184
	Total Capital Expenditures:	\$21,144
Capital Expenditures Detail		
General Education ES Technology Hardware Rental - 05 E 165	203 302 380 000	
Copy Machine Leases		\$4,960
		\$4,960
Instructional Technology Elementary Clerk (Salary & Benefits)	- 05 E 165 630 302 xxx 000	
Technology Clerk Salary and Benefits		
		\$16,184
	_	\$16,184 \$16,184

ISD 196 - Rosemount - Apple Valley - Eagan 2021-22 Preliminary Budget

Rosemount Elementary Capital Budget

Capital Expenditures Summary		
General Education ES Technology Hardware Rental	05 E 105 203 302 380 000	\$5,200
General Education Textbooks	05 E 105 203 302 460 000	\$1,600
General Education Equipment	05 E 105 203 302 530 000	\$5,200
Building Equipment	05 E 105 850 302 530 000	\$18,114
	Total Capital Expenditures:	\$30,114
Capital Expenditures Detail		
General Education ES Technology Hardware Rental - 05 E	105 203 302 380 000	
Copier lease-Large/High Volume		\$3,700
Copier Lease-Small/Mid-size		\$1,500
		\$5,200
General Education Textbooks - 05 E 105 203 302 460 000		
Kindergarten Moe Williams Books to Support Curriculum		\$1,600
	-	\$1,600
General Education Equipment - 05 E 105 203 302 530 000		
Alternate Seating for Classrooms; Rockers/wobble stools		\$5,200
		\$5,200
Building Equipment - 05 E 105 850 302 530 000		
Makerspace Shelving/furniture		\$10,614
Audiometer for Nurse Office		\$1,500
Stand up Desks for Teachers.		\$3,000
Teacher Desk Chairs		\$3,000
	-	\$18,114
	Total Capital Expenditures:	\$30,114

ISD 196 - Rosemount - Apple Valley - Eagan 2021-22 Preliminary Budget

Shannon Park Elementary Capital Budget

Instructional Technology Elementary Clerk (Salary & Benefits)	05 E 119 630 302 xxx 000	\$18,064
	Total Capital Expenditures:	\$18,085
apital Expenditures Detail		
· · ·	05 5 440 000 000 000	
· · ·	- 05 E 119 630 302 xxx 000	\$18,085
nstructional Technology Elementary Clerk (Salary & Benefits	- 05 E 119 630 302 xxx 000	\$18,085 \$18,085

ISD 196 - Rosemount - Apple Valley - Eagan 2021-22 Preliminary Budget

Southview Elementary Capital Budget

Capital Expenditures Summary	05 5 400 050 000 000 000	ΦE 00/
School Administration ES Technology Hardware Rental	05 E 108 050 302 380 000	\$5,000
Software License Instruct Elem Ed	05 E 108 203 302 402 000	\$3,032
Instructional Technology Elementary Clerk (Salary & Benefits)	05 E 108 630 302 xxx 000	\$18,066
	Total Capital Expenditures:	\$26,098
Capital Expenditures Detail		
School Administration ES Technology Hardware Rental - 05 E	108 050 302 380 000	
Copier/Printer Lease		\$5,000
Copier/Printer Lease		
'		
•		\$5,000
Software License Instruct Elem Ed - 05 E 108 203 302 402 000		\$5,000 \$3,032
Software License Instruct Elem Ed - 05 E 108 203 302 402 000 Software License - Instructional Use		\$5,000 \$3,032
Software License Instruct Elem Ed - 05 E 108 203 302 402 000 Software License - Instructional Use		\$5,000 \$5,000 \$3,032 \$3,032 \$18,066
Software License Instruct Elem Ed - 05 E 108 203 302 402 000 Software License - Instructional Use Instructional Technology Elementary Clerk (Salary & Benefits		\$5,000 \$3,032 \$3,032

ISD 196 - Rosemount - Apple Valley - Eagan 2021-22 Preliminary Budget

Thomas Lake Elementary Capital Budget

Capital Expenditures Summary		
School Administration ES Non-Instr Technology Devices	05 E 113 050 302 465 000	\$19,717
General Education ES Technology Hardware Rental	05 E 113 203 302 380 000	\$3,100
	Total Capital Expenditures:	\$22,817
Capital Expenditures Detail		
School Administration ES Non-Instr Technology Devices - (05 E 113 050 302 465 000	
Laminator		\$2,100
Projector and Projector Bulbs		\$2,400
Door Scanners		\$6,000
Office Furniture		\$600
Gym Sound System		\$8,617
		\$19,717
General Education ES Technology Hardware Rental - 05 E 1	l13 203 302 380 000	
Copier		\$3,100
		\$3,100
	Total Capital Expenditures:	\$22.817

ISD 196 - Rosemount - Apple Valley - Eagan 2021-22 Preliminary Budget

Westview Elementary Capital Budget

Capital Expenditures Summary	_	
Building Acquisition/Improvements School Administration ES Technology Hardware Rental School Administration ES Non-Instr Technology Devices Building Equipment	05 E 107 850 302 520 000 05 E 107 050 302 380 000 05 E 107 050 302 465 000 05 E 107 850 302 530 000	\$10,290 \$3,500 \$1,507 \$2,400
	Total Capital Expenditures:	\$17,697
Capital Expenditures Detail		
Building Acquisition/Improvements - 05 E 107 850 302 520 0 Secure Card Reader Installation Paiting Common Areas		\$2,195 \$8,095 \$10,290
School Administration ES Technology Hardware Rental - 05 Copier Lease	E 107 050 302 380 000	\$3,500
		\$3,500
School Administration ES Non-Instr Technology Devices - 0 Laptop	5 E 107 050 302 465 000	\$1,507 \$1,507
Building Equipment - 05 E 107 850 302 530 000 Laminating Machine		\$2,400 \$2,400
	Total Capital Expenditures:	\$17,697

ISD 196 - Rosemount - Apple Valley - Eagan 2021-22 Preliminary Budget

Woodland Elementary Capital Budget

Capital Expenditures Summary		
School Administration ES Technology Hardware Rental	05 E 117 050 302 380 000	\$2,73
General Education Equipment	05 E 117 203 302 530 000	\$1,000
Instructional Technology Elementary Clerk (Salary & Benefits)	05 E 117 630 302 xxx 000	\$17,484
Building Equipment	05 E 117 850 302 530 000	\$1,395
	Total Capital Expenditures:	\$22,616
Capital Expenditures Detail		
School Administration ES Technology Hardware Rental - 05 E	117 050 302 380 000	
Large Copier Lease		\$2,737
		\$2,737
General Education Equipment - 05 E 117 203 302 530 000		
Nurse Audiometer		\$1,000
	_	\$1,000
Instructional Technology Elementary Clerk (Salary & Benefits)	- 05 E 117 630 302 xxx 000	
Tech clerk (.436 FTE)		\$17,484
	-	\$17,484
Building Equipment - 05 E 117 850 302 530 000		
Lightweight Tables		\$1,395
	_	\$1,395
	Total Capital Expenditures:	\$22,616

ISD 196 - Rosemount - Apple Valley - Eagan 2021-22 Preliminary Budget

Blackhawk Middle School Capital Budget

Capital Expenditures Summary		
School Administration MS Technology Hardware Rental	05 E 232 051 302 380 000	\$869
General Education MS Technology Hardware Rental	05 E 232 208 302 380 000	\$5,643
General Education MS Instructional Technology Devices	05 E 232 208 302 466 000	\$18,70
General Education MS Equipment	05 E 232 208 302 530 000	\$11,562
	Total Capital Expenditures:	\$36,778
Capital Expenditures Detail		
School Administration MS Technology Hardware Rental - 0	5 E 232 051 302 380 000	
Main Office Copier		\$869
		\$869
General Education MS Technology Hardware Rental - 05 E	232 208 302 380 000	
Staff Copiers	-000 00- 000 000	\$5,643
		\$5,643
General Education MS Instructional Technology Devices - 0	05 E 232 208 302 466 000	
Interactive Boards (3)		\$6,550
Chromebox Replacement (15)		\$3,750
Technology components for Multi-Purpose Room		\$8,404
		\$18,704
General Education MS Equipment - 05 E 232 208 302 530 00	0	
Sports Uniforms		\$6,762
Portable Soccer Goals		\$4,800
	-	\$11,562
	Total Capital Expenditures:	\$36,778

ISD 196 - Rosemount - Apple Valley - Eagan 2021-22 Preliminary Budget

Dakota Hills Middle School Capital Budget

apital Expenditures Summary		
Building Acquisition/Improvements	05 E 225 850 302 520 000	\$3,400
School Administration MS Technology Hardware Rental	05 E 225 051 302 380 000	\$1,000
General Education MS Technology Hardware Rental	05 E 225 208 302 380 000	\$3,000
General Education MS Instructional Technology Devices	05 E 225 208 302 466 000	\$30,162
Health/Physical Education Equipment	05 E 225 240 302 530 000	\$9,900
General Education Technology Coordinator (Salary & Benefits)	05 E 225 630 302 xxx 000	\$1,566
	Total Capital Expenditures:	\$49,028
pital Expenditures Detail		
Building Acquisition/Improvements - 05 E 225 850 302 520 00	0	
Replace 2 Drinking Fountains		\$2,400
Grounds Equipment (various saws, hedge trimmer, leaf blower		\$1,000
		\$3,400
chool Administration MS Technology Hardware Rental - 05	E 225 051 302 380 000	
Copier Lease		\$1,000
·		\$1,000
eneral Education MS Technology Hardware Rental - 05 E 22	5 208 302 380 000	
Copier Lease - Staff		\$3,000
		\$3,000
Seneral Education MS Instructional Technology Devices - 05	F 225 208 302 466 000	
Building AV Updates	2 220 200 002 400 000	\$30,162
		\$30,162
	000	400,10=
Health/Physical Education Equipment - 05 E 225 240 302 530	000	\$0,000
Purchase new PE/Weight Room Equipment		\$9,900
		\$9,900
General Education Technology Coordinator (Salary & Benefit	s) - 05 E 225 630 302 xxx 000	
Technology Coordinator (.014 FTE)		\$1,566
		\$1,566
	Total Capital Expenditures:	\$49,028

ISD 196 - Rosemount - Apple Valley - Eagan 2021-22 Preliminary Budget

Falcon Ridge Middle School Capital Budget

Capital Expenditures Summary		
School Administration Software License Fees	05 E 286 051 302 408 000	\$3,900
General Education MS Technology Hardware Rental	05 E 286 208 302 380 000	\$4,000
Building Equipment	05 E 286 850 302 530 000	\$20,19
Building Technology Equipment	05 E 286 850 302 555 000	\$15,00
	Total Capital Expenditures:	\$43,091
Capital Expenditures Detail		
School Administration Software License Fees - 05 E 286 0	51 302 408 000	
Flexisched Scheduling Software	- · · · · · · · · · · · · · · · · · · ·	\$3,900
3		\$3,900
Company Education MC Technology Howhyare Doutel OF F	. 200 200 202 200 000	, -,
General Education MS Technology Hardware Rental - 05 E	206 206 302 360 000	¢4 000
Copier Lease		\$4,000
		\$4,000
Building Equipment - 05 E 286 850 302 530 000		
Teacher Replacement Desks (9)		\$16,351
Conference Room Chairs (12)		\$3,840
		\$20,191
Building Technology Equipment - 05 E 286 850 302 555 00	n	
Voice Amplification System Upgrades		\$15,000
Voloo / Impilioation Oyotom Opgrados		\$15,000
		Ψ10,000
	Total Capital Expenditures:	\$43,091

ISD 196 - Rosemount - Apple Valley - Eagan 2021-22 Preliminary Budget

Rosemount Middle School Capital Budget

General Education Technology Coordinator (Salary & Benefits)	05 E 239 630 302 xxx 000	\$65,794
	Total Capital Expenditures:	\$65,847
apital Expenditures Detail		
· · · · · · · · · · · · · · · · · · ·) - 05 E 230 630 302 vvv 000	
· · · ·) - 05 E 239 630 302 xxx 000	\$65,847
General Education Technology Coordinator (Salary & Benefits)) - 05 E 239 630 302 xxx 000	\$65,847

ISD 196 - Rosemount - Apple Valley - Eagan 2021-22 Preliminary Budget

Scott Highlands Middle School Capital Budget

apital Expenditures Summary		
Building Acquisition/Improvements	05 E 293 850 302 520 000	\$4,000
General Education MS Technology Hardware Rental	05 E 293 208 302 380 000	\$5,000
General Education MS Instructional Technology Devices	05 E 293 208 302 466 000	\$7,346
General Education MS Equipment	05 E 293 208 302 530 073	\$4,000
Media Center Resources	05 E 293 620 302 470 000	\$4,000
General Education Technology Coordinator (Salary & Benefits)	05 E 293 630 302 xxx 000	\$45,136
	Total Capital Expenditures:	\$69,482
apital Expenditures Detail		
Building Acquisition/Improvements - 05 E 293 850 302 520 000		
Beautification/Signage		\$4,000
		\$4,000
General Education MS Technology Hardware Rental - 05 E 293	208 302 380 000	
Xerox Machine Lease		\$5,000
		\$5,000
Seneral Education MS Instructional Technology Devices - 05 E	293 208 302 466 000	
Four Classroom Projectors		\$7,346
•		\$7,346
General Education MS Equipment - 05 E 293 208 302 530 073		
Band For All Equipment		\$4,000
Sana i oi i iii Eqaipinioni		\$4,000
Andia Contar Decourses 05 E 202 C20 202 470 000		Ų 1,000
Media Center Resources - 05 E 293 620 302 470 000 Resources For Media Center		\$4,000
Resources For Media Certier		\$4,000
		\$4,000
General Education Technology Coordinator (Salary & Benefits) - 05 E 293 630 302 xxx 000	
Technology Clerk	<u> </u>	\$45,136
		\$45,136
	Total Capital Expenditures:	\$69,482

ISD 196 - Rosemount - Apple Valley - Eagan 2021-22 Preliminary Budget

Valley Middle School Capital Budget

Capital Expenditures Summary		
Instructional Software Licenses - Middle School Ed	05 E 298 208 302 402 000	¢17 600
Building Acquisition/Improvements	05 E 298 850 302 520 000	\$17,680 \$8,000
School Administration MS Technology Hardware Rental	05 E 298 050 302 320 000 05 E 298 051 302 380 000	\$2,900
General Education MS Technology Hardware Rental	05 E 298 208 302 380 000	\$2,900
General Education MS Equipment	05 E 298 208 302 465 000	\$18,000
Building Equipment	05 E 298 850 302 530 000	\$6,455
	Total Capital Expenditures:	\$55,935
Capital Expenditures Detail		. ,
Instructional Software Licenses - Middle School Ed - 05 E 2	98 208 302 402 000	
Adobe Licenses - FAB Lab	30 200 002 402 000	\$4,000
Mastery Connect - Learning Management System, 6th Gr		\$1,000
IXL - Math Software, Gr 6,7,8. Shared Cost .		\$5,000
MCIS - Dept. of Ed./Counselor Software		\$520
Learn 360		\$1,600
Make Music - Band/Music Student Use		\$4,000
Whiteboard.com - Math Student Use		\$1,560
		\$17,680
Building Acquisition/Improvements - 05 E 298 850 302 520 (000	
Network Cable Drops		\$1,000
Water Fountain - STEM Fitness Lab		\$3,500
Fireking File Cabinet - Cume Room		\$2,500
Electrical Outlets		\$1,000
		\$8,000
School Administration MS Technology Hardware Rental - 0	5 E 298 051 302 380 000	
Copier Lease - Large Volume		\$2,900
		\$2,900
General Education MS Technology Hardware Rental - 05 E	298 208 302 380 000	
Copier Lease - Office/Color/Teacher Stand Up		\$2,900
	_	\$2,900
General Education MS Equipment - 05 E 298 208 302 465 00	00	
Computer Purchase	•	\$18,000
'	_	\$18,000
Building Equipment - 05 E 298 850 302 530 000		• •
Phy Ed Equipment		\$6,455
,		\$6,455
	Total Capital Expenditures:	\$55,935
	i otai Capitai Expellultures.	\$55,935

ISD 196 - Rosemount - Apple Valley - Eagan 2021-22 Preliminary Budget

Apple Valley High School Capital Budget

0 1/15 11/10		
Capital Expenditures Summary		
Building Acquisition/Improvements	05 E 397 850 302 520 000	\$49,768
School Administration HS Technology Hardware Rental	05 E 397 052 302 380 000	\$16,000
School Administration HS Non-Instr Technology Devices	05 E 397 052 302 465 000	\$12,212
General Education Equipment	05 E 397 211 302 530 000	\$3,975
Health/Physical Education Equipment	05 E 397 240 302 530 000	\$3,500
Family/Consumer Science Equipment	05 E 397 250 302 530 000	\$2,600
Industrial Education Instructional Technology Devices	05 E 397 255 302 466 000	\$1,875
Industrial Education Equipment	05 E 397 255 302 530 000	\$1,340
Natural Sciences Equipment	05 E 397 260 302 530 000	\$1,200
Fine Arts Equipment	05 E 397 291 302 530 000	\$4,752
Media Center Non-Instr Technology Devices	05 E 397 620 302 465 000	\$7,728
G,	Total Capital Expenditures:	\$104,950
Canital Expanditures Detail	Total Gapital Expoliation	ψ10 -1 ,330
Capital Expenditures Detail		
Building Acquisition/Improvements - 05 E 397 850 302 520 0	00	
Sound System for New Stadium		\$49,768
		\$49,768
School Administration HS Technology Hardware Rental - 05	E 397 052 302 380 000	
Copier Leases	_ 00. 00_ 00_ 000 000	\$16,000
30piol 200000	-	\$16,000
		Ψ10,000
School Administration HS Non-Instr Technology Devices - 0	5 E 397 052 302 465 000	
2 Replacement Office HP Desktop Computers		\$1,470
2 Replacement MacBook Air Laptops 16GB		\$2,158
3 Replacement MacBook Air Laptops 8GB		\$2,697
1 Replacement Elitebook HP Laptop		\$1,070
2 Replacement Apple iMac 27" 16GB Desktop Computers		\$3,758
1 Replacement Apple Mac Mini 16GB/512GB Desktop Compu	uter	\$1,059
		\$12,212
General Education Equipment - 05 E 397 211 302 530 000		
11 LearnFit Sit Stand Desks		\$3,975
		\$3,975
		40,010
Health/Physical Education Equipment - 05 E 397 240 302 530	J 000	#0.500
50 Helmets for Ice Activities	<u> </u>	\$3,500
		\$3,500
Family/Consumer Science Equipment - 05 E 397 250 302 530	0 000	
4 Replacement Whirlpool Ranges		\$2,600
	_	\$2,600
Industrial Education Instructional Technology Devices 05 I	= 207 255 202 466 000	. ,
Industrial Education Instructional Technology Devices - 05 I	= 397 255 302 466 000	¢4.075
ULR 40W Tube Exchange for Fab Lab		\$1,875
		\$1,875
Industrial Education Equipment - 05 E 397 255 302 530 000		
VLS 6.6 Downdraft Cutting Table		\$1,340
		\$1,340
Natural Sciences Equipment - 05 E 397 260 302 530 000		•
Matural Sciences Equipment - 03 E 337 200 302 330 000		

3 Spectrophotometers		\$1,200
		\$1,200
Fine Arts Equipment - 05 E 397 291 302 530 000		
Medium Throw Projector Lens for Theatre		\$1,376
Short Throw Projector Lens for Theatre		\$1,376
Sub Woofer for Dance Studio		\$2,000
		\$4,752
Media Center Non-Instr Technology Devices - 05 E 397 620	302 465 000	
Mac Pro Tower Editing Station		\$7,728
		\$7,728
	Total Capital Expenditures:	\$104,950

ISD 196 - Rosemount - Apple Valley - Eagan 2021-22 Preliminary Budget

Eagan High School Capital Budget

apital Expenditures Summary		
Building Acquisition/Improvements	05 E 341 850 302 520 000	\$16,990
School Administration HS Non-Instr Technology Devices	05 E 341 052 302 465 000	\$5,242
General Education Equipment	05 E 341 211 302 530 000	\$4,71
General Education HS Instructional Technology Devices	05 E 341 211 302 466 000	\$42,62
Music Equipment	05 E 341 258 302 530 000	\$1,90
Athletic All Sports Equipment	05 E 341 292 302 530 000	\$17,90
Guidance Equipment	05 E 341 710 302 530 000	\$2,67
Building Technology Equipment	05 E 341 850 302 555 000 Total Capital Expenditures:	\$5,60 \$97,64 8
apital Expenditures Detail	Total Capital Experientures.	φ97,040
Building Acquisition/Improvements - 05 E 341 850 302 520	000	
New trophy case for East Lobby area (partially funding)	000	\$5,000
Overhead Wisconsin Bench Storage Cabinets- 10 Room 2	17	\$5,400
8 tables with lab tops Room 206		\$5,40
Electrical drop cord outlets and power for celing projector in	Art 3D	\$1,19
		\$16,990
School Administration HS Non-Instr Technology Devices -	05 E 341 052 302 465 000	
Laptops for principals team members - 4		\$3,60
RAM upgrade for one laptop		\$18
Desktop computer and side monitor for secretary		\$1,46
		\$5,242
General Education Equipment - 05 E 341 211 302 530 000		
Teacher Office Chairs - 8 total		\$1,458
Studio chairs for ITC control room - 7 total		\$1,274
Vernier Go Direct Wireless Motion Detectors - 20		\$1,980
		\$4,712
General Education HS Instructional Technology Devices - (05 E 341 211 302 466 000	
RAM Upgrade for computer lab - 40		\$7,200
RAM Upgrade for 25 teacher laptops		\$4,500
Laser Printers for student computer labs - 3		\$1,800
PLEX server - video server for teacher storage	or atudio comoro	\$1,400
Sony HZC-RCP5 PC based remote control panel software for	or studio camera	\$3,200
Ross Carbonite Ultra Engine - with power supply Ross Touch Drive 1 ME Switcher panel		\$8,828
Mac mini - teleprompter control		\$8,084 \$679
Sennheiser Speechline Series Wireless Lav package for tea	chers use -5	\$5,94
Sennheiser Speechline Series Charge for lav pack -5		\$995 \$995
Commission operation contact change for lav pack of		\$42,626
Music Equipment - 05 E 341 258 302 530 000		
set of 190 keyed combo locks for instrument storage cabinet	try	\$1,900
,	<u> </u>	\$1,900
		•
Athletic All Sports Equipment - 05 F 341 292 302 530 000		
Athletic All Sports Equipment - 05 E 341 292 302 530 000 Football Helmets -16		\$4,800

Benches for main stadium field - 4		\$2,200
Volleyball Carbon Net system		\$4,208
		\$17,908
Guidance Equipment - 05 E 341 710 302 530 000		
Sit/Stand Office tables for counselors - 6		\$2,670
		\$2,670
Building Technology Equipment - 05 E 341 850 302 555 000		
Mid Lathe, Stand, with mobile base - 3		\$4,350
Greene Manufacturer Weld Tester		\$1,250
		\$5,600
	Total Capital Expenditures:	\$97.648

ISD 196 - Rosemount - Apple Valley - Eagan 2021-22 Preliminary Budget

Eastview High School Capital Budget

Capital Expenditures Summary		
Building Acquisition/Improvements	05 E 388 850 302 520 000	\$31,136
General Education HS Technology Hardware Rental	05 E 388 211 302 380 000	\$15,500
Athletic All Sports Equipment	05 E 388 292 302 530 000	\$10,000
General Education Technology Coordinator (Salary & Benefits)	05 E 388 630 302 xxx 000	\$48,600
	Total Capital Expenditures:	\$105,236
Capital Expenditures Detail		
Building Acquisition/Improvements - 05 E 388 850 302 520 000		
Operable Wall Install for C235/C236		\$18,000
PE Locker Replacement for Boys' Locker Room		\$13,136
·	_	\$31,136
General Education HS Technology Hardware Rental - 05 E 388	211 302 380 000	
Copier Lease	211 002 000 000	\$15,500
Copioi 2000		\$15,500
Athletic All Charte Equipment OF E 200 202 202 E20 000		* ,
Athletic All Sports Equipment - 05 E 388 292 302 530 000		¢10,000
Football Helmet Reconditioning		\$10,000
		\$10,000
General Education Technology Coordinator (Salary & Benefits) - 05 E 388 630 302 xxx 000	
Technology Staff Salary & Benefits		\$48,600
		\$48,600
	Total Capital Expenditures:	\$105,236

ISD 196 - Rosemount - Apple Valley - Eagan 2021-22 Preliminary Budget

Rosemount High School Capital Budget

Capital Expenditures Summary		
Building Acquisition/Improvements	05 E 338 850 302 520 000	\$16,160
School Administration HS Technology Hardware Rental	05 E 338 052 302 380 000	\$3,663
School Administration Software License Fees	05 E 338 052 302 408 000	\$3,570
School Administration HS Non-Instr Technology Devices	05 E 338 052 302 465 000	\$5,363
General Education HS Technology Hardware Rental	05 E 338 211 302 380 000	\$7,294
General Education HS Instructional Technology Devices	05 E 338 211 302 466 000	\$9,867
General HS Education Equipment	05 E 338 211 302 530 000	\$700
Art Equipment - Secondary English Textbooks	05 E 338 212 302 530 000 05 E 338 220 302 460 000	\$8,584 \$10,000
Industrial Education Instructional Software Licenses	05 E 338 255 302 400 000	\$2,990
Mathematics Software License Fees	05 E 338 256 302 402 000	\$2,375
Math Instructional Tech Devices	05 E 338 256 302 466 000	\$1,100
Music Equipment	05 E 338 258 302 530 000	\$19,562
Music Principal Marching Band Uniforms	05 E 338 258 302 580 000	\$6,800
Natural Sciences Equipment	05 E 338 260 302 530 000	\$6,364
Social Sciences/Studies Textbooks	05 E 338 270 302 460 000	\$7,040
Athletic All Sports Instructional Technology Devices	05 E 338 292 302 466 000	\$4,614
Athletic All Sports Equipment	05 E 338 292 302 530 000	\$32,985
	Total Capital Expenditures:	\$149,030
Capital Expenditures Detail		
Building Acquisition/Improvements - 05 E 338 850 302 520 (000	
Office painting for Counseling		\$12,100
Demo of Lab 320		\$1,000
Data for Library Conference Room (Phone)		\$1,669
Data for AP Conference Room (Phone)		\$500
Office painting	<u> </u>	\$891
		\$16,160
School Administration HS Technology Hardware Rental - 05	S E 338 052 302 380 000	
Richoh Copier - Main Office		\$2,133
Richoh Copier - Counseling	<u> </u>	\$1,530
		\$3,663
School Administration Software License Fees - 05 E 338 05	2 302 408 000	
Microsoft Office Pro 2019		\$511
Rise Vision Bulletin Board		\$600
Adobe Creative Cloud subscription		\$2,459
		\$3,570
School Administration HS Non-Instr Technology Devices - 0	05 E 338 052 302 465 000	
Laptops for Finley, Storley , Keasling & Roback		\$4,796
Monitors for Storley		\$340
Docking Stations for Finley, Storley, Keasling & Roback		\$227
		\$5,363
General Education HS Technology Hardware Rental - 05 E 3	38 211 302 380 000	
Ricoh Copier - Staff Resources		\$1,403
Xerox Copiers - Staff Resources		\$5,891

	\$7,294
General Education HS Instructional Technology Devices - 05 E 338 211 302 466 000	
Windows Desktop, 2 monitors and keyboard/mouse - JS	\$1,105
3 Macbook Airs & Docking Stations - Terry, Dwyer, Del Pino	\$3,000
Macbook Pro and Docking Station - Semmler	\$1,300
Monitors - Del Pino & Dwyer	\$517
Apple TV on North side of Weight Room	\$3,500
Apple Pencils for Art Department	\$445
	\$9,867
General HS Education Equipment - 05 E 338 211 302 530 000	
HP LaserJet Pro M404dn	\$700
	\$700
Art Equipment - Secondary - 05 E 338 212 302 530 000	
Pottery Wheels	\$4,848
Batmobile Pottery Cart	\$610
Epson Printer Repair	\$1,000
Kiln & Electrical	\$750
Gran Adel, 50 tray drying rack	\$1,376
	\$8,584
Frankisk Touth as les - 05 5 000 000 000 400 000	, , , , , ,
English Textbooks - 05 E 338 220 302 460 000 Replacement Textbooks for Interpersonal Communications	¢10,000
Replacement Textbooks for Interpersonal Communications	\$10,000 \$10,000
	\$10,000
Industrial Education Instructional Software Licenses - 05 E 338 255 302 402 000	
Auto Maintenance Curriculum - digital access	\$2,490
Engineering - DroneBlocks Curriculum	\$500
	\$2,990
Mathematics Software License Fees - 05 E 338 256 302 402 000	
IXL Subscription	\$2,375
	\$2,375
Math Instructional Tech Devices - 05 E 338 256 302 466 000	
Yellow Graphing calculators	\$1,100
Tellow Graphing Calculators	\$1,100
	Ψ1,100
Music Equipment - 05 E 338 258 302 530 000	*• -• -
Sousaphone with case	\$6,505
PAC Grand Refurbishing and Voicing	\$8,500
Digital Mixer, Stage Box, Interface Card	\$4,557
	\$19,562
Music Principal Marching Band Uniforms - 05 E 338 258 302 580 000	
Band uniforms/instrument payment	\$6,800
	\$6,800
Natural Sciences Equipment - 05 E 338 260 302 530 000	
Ohaus Scout Analytical Balance - 6	\$3,329
Tirrill Burners and Hoses	\$1,521
Laboratory Gravity Convection Oven	\$757
Ohaus PX163/E Analytical Balance	\$756
	\$6,364
On sint Onion and Otherina Touth and a DE F 000 070 000 400 000	+ 0,00 +
Social Sciences/Studies Textbooks - 05 E 338 270 302 460 000	47.040
World Politics E textbooks - 80 six year subscriptions	\$7,040
, ,	\$7,040

Weight room sound system		\$4,614
		\$4,614
Athletic All Sports Equipment - 05 E 338 292 302 530 000		
Sound System for turf 2		\$20,000
Baseball Field Sound System		\$6,000
Golf Net/Simulator		\$4,220
Replacement Netting for Lacrosse Goals (Girls)		\$665
Oscillating fans for the RMS Pool		\$2,100
		\$32,985
	Total Capital Expenditures:	\$149.030

ISD 196 - Rosemount - Apple Valley - Eagan 2021-22 Preliminary Budget

Area Learning Center Capital Budgets

Capital Expenditures Summary		
School Administration HS Technology Hardware Rental	05 E 610 052 302 380 000	\$3,330
General Education Equipment	05 E 610 211 302 530 000	\$3,170
	Total Capital Expenditures:	\$6,500
Capital Expenditures Detail		
School Administration HS Technology Hardware Rental - 0	5 E 610 052 302 380 000	
Copier Leases (2)		\$3,330
		\$3,330
General Education Equipment - 05 E 610 211 302 530 000		
Staff Desks (10)		\$3,170
		\$3,170
	Total Capital Expenditures:	\$6,500

ISD 196 - Rosemount - Apple Valley - Eagan 2021-22 Preliminary Budget

Dakota Ridge Capital Budget

Capital Expenditures Summary		
Building Acquisition/Improvements	05 E 399 850 302 520 000	\$2,500
Media Center Resources	05 E 399 620 302 470 000	\$2,500
Building Equipment	05 E 399 850 302 530 000	\$1,500
	Total Capital Expenditures:	\$6,500
Capital Expenditures Detail		
Building Acquisition/Improvements - 05 E 399 850	302 520 000	
Security Enhancements		\$2,500
		\$2,500
Media Center Resources - 05 E 399 620 302 470 000	0	
Updated Books and Literacy Tools		\$2,500
		\$2,500
Building Equipment - 05 E 399 850 302 530 000		
Small Carpet Extractor and Vaccuum		\$1,500
		\$1,500
	Total Capital Expenditures:	\$6,500

ISD 196 - Rosemount - Apple Valley - Eagan 2021-22 Preliminary Budget

School of Environmental Studies Capital Budget

Capital Expenditures Summary		
Building Acquisition/Improvements	05 E 360 850 302 520 000	\$11,949
General Education HS Technology Hardware Rental	05 E 360 211 302 380 000	\$3,000
Media Center Equipment	05 E 360 620 302 530 000	\$1,000
	Total Capital Expenditures:	\$15,949
Capital Expenditures Detail		
Building Acquisition/Improvements - 05 E 360 850 302 520	0 000	
Repair outside storage shed		\$1,000
SES Building Signs		\$10,000
Landscaping		\$949
		\$11,949
General Education HS Technology Hardware Rental - 05 E	E 360 211 302 380 000	
Xerox Copier Lease		\$3,000
		\$3,000
Media Center Equipment - 05 E 360 620 302 530 000		
Media Technology Desk		\$1,000
		\$1,000
	Total Capital Expenditures:	\$15,949

Section III

District Level Plans



ISD 196 - Rosemount - Apple Valley - Eagan 2021-22 Preliminary Budget

Capital Budgets Admin & Instr Technology & Telecommunications

Capital Expenditures Summary		
Technology Support Software Licenses	05 E 005 145 302 408 000	\$291,000
Technology Support Technology Equipment	05 E 005 145 302 555 000	\$88,000
Bldg Acquistion/Improvements-Dist Wide-Tech Support	05 E 005 850 302 520 145	\$35,000
	Total Capital Expenditures:	\$414,000
Capital Expenditures Detail		
Technology Support Software Licenses - 05 E 005 145 302	408 000	
Destiny Resource Manager License		\$40,000
Qualtrics Research Core Software		\$35,000
Firewall/Filtering Maintenance (1 Year/2 Devices/24x7)		\$90,000
Email Archiving Support Renewal (3-Years)		\$20,000
Nutanix Support Renewal		\$26,000
TrendMicro Anti-Virus Solution - Windows PCs/Servers (3-Year Term)		\$25,000
Zoom License Renewal		\$55,000
		\$291,000
Technology Support Technology Equipment - 05 E 005 145	302 555 000	
Nutanix Node		\$50,000
PRTG Network Monitor		\$23,000
Syslog		\$15,000
		\$88,000
Bldg Acquistion/Improvements-Dist Wide-Tech Support - 0	5 E 005 850 302 520 145	
Technology Contingency/Emergency		\$35,000
		\$35,000
	Total Capital Expenditures:	\$414,000

ISD 196 - Rosemount - Apple Valley - Eagan 2021-22 Preliminary Budget

Capital Budgets Band Instruments - Districtwide

Capital Expenditures Summary Music Equipment	05 E 200 258 302 530 000	\$150,000
	Total Capital Expenditures:	\$150,000
Capital Expenditures Detail		
Music Equipment - 05 E 200 258 302 530 000		
Districtwide Band Instruments		\$150,000
		\$150,000
	Total Capital Expenditures:	\$150.000

ISD 196 - Rosemount - Apple Valley - Eagan 2021-22 Preliminary Budget

Capital Budgets Building & Major Equipment Leases

Capital Expenditures Summary		
Certificates of Participation 2020 - Lease Principal	05 E 005 850 302 580 000	\$775,000
Certificates of Participation 2020- Lease Interest	05 E 005 850 302 581 000	\$265,600
Major Equipment Lease - Central Receiving Principal	05 E 035 125 302 580 000	\$28,340
Major Equipment Lease - Central Receiving Interest	05 E 035 125 302 581 000	\$2,550
Major Equipment Lease - Secondary Ed Principal	05 E 035 760 302 580 000	\$31,781
Major Equipment Lease - Secondary Ed Interest	05 E 035 760 302 581 000	\$2,860
Major Equipment Lease - Facilities/Grounds Principal	05 E 035 810 302 580 000	\$51,894
Major Equipment Lease - Facilities/Grounds Interest	05 E 035 810 302 581 000	\$4,669
Building Leases - Ice Rental	05 E 005 850 302 372 000	\$239,872
Facility Lease Payments Principal Elem Additions-PV	05 E 109 850 302 580 000	\$271,338
Facility Lease Payments Principal-ATP	05 E 008 850 302 580 000	\$351,902
Facility Lease Payment Interest Elem Additions-PV	05 E 109 850 302 581 000	\$78,032
Facility Lease Payment Interest-ATP	05 E 008 850 302 581 000	\$63,245
Facility Lease Payments Principal DVLC	05 E 009 850 302 580 000	\$895,000
Facility Lease Payment Interest DVLC	05 E 009 850 302 581 000	\$279,275
Facility Lease Payments Principal-CVLC	05 E 007 850 302 580 000	\$212,616
Facility Lease Payment Interest-CVLC	05 E 007 850 302 581 000	\$17,616
	Total Capital Expenditures:	\$3,571,590
Capital Expenditures Detail		
Certificates of Participation 2020 - Lease Principal - 05 E	005 850 302 580 000	
EHS/RHS Turf		\$775,000
	_	\$775,000
Contification of Porticipation 2020, Large Interest, OF E.O.	05 050 202 504 000	, ,,,,,,,
Certificates of Participation 2020- Lease Interest - 05 E 0 EHS/RHS Turf	05 650 302 561 000	\$265,600
EHO/INTO Tuli	-	\$265,600
		Ψ205,000
Major Equipment Lease - Central Receiving Principal - 0	5 E 035 125 302 580 000	
Major Equip Lease Cent Rec	<u> </u>	\$28,340
		\$28,340
Major Equipment Lease - Central Receiving Interest - 05	E 035 125 302 581 000	
Major Equip Lease Cent Rec		\$2,550
,	_	\$2,550
Major Equipment Lagor Conndens Ed Dringing OF E	025 760 202 590 000	. ,
Major Equipment Lease - Secondary Ed Principal - 05 E	035 760 302 560 000	
Major Equip Lease Sec Ed		¢21 701
		\$31,781
Major Equipment Lease - Secondary Ed Interest - 05 E 0		\$31,781 \$31,781
Major Equip Lease Sec Ed	35 760 302 581 000	
	35 760 302 581 000 	
	35 760 302 581 000 	\$31,781
Major Equipment Lease - Facilities/Grounds Principal - 0	_	\$31,781 \$2,860
Major Equipment Lease - Facilities/Grounds Principal - 0 Major Equip Lease Bldggrnd	_	\$31,781 \$2,860 \$2,860
Major Equipment Lease - Facilities/Grounds Principal - C Major Equip Lease Bldggrnd	_	\$31,781 \$2,860 \$2,860 \$51,894
Major Equip Lease Bldggrnd	– 5 E 035 810 302 580 000 –	\$31,781 \$2,860 \$2,860
Major Equip Lease Bldggrnd Major Equipment Lease - Facilities/Grounds Interest - 05	– 5 E 035 810 302 580 000 –	\$31,781 \$2,860 \$2,860 \$51,894 \$51,894
Major Equip Lease Bldggrnd	– 5 E 035 810 302 580 000 –	\$31,781 \$2,860 \$2,860 \$51,894

Building Leases - Ice Rental - 05 E 005 850 302 372 000	
District Ice Rental	\$239,872
	\$239,872
Facility Lease Payments Principal Elem Additions-PV - 05 E 109 850 302 580 000	
Parkview Elem Addition - Principal	\$271,338
	\$271,338
Facility Lease Payments Principal-ATP - 05 E 008 850 302 580 000	
ATP Building Lease - Principal	\$351,902
	\$351,902
Facility I asso Daymont Interest Flore Additions DV 05 F 400 050 202 504 000	,,,,,,
Facility Lease Payment Interest Elem Additions-PV - 05 E 109 850 302 581 000 Parkview Flem Addition - Interest	¢70,022
Parkview Elem Addition - Interest	\$78,032 \$78,032
	\$70,032
Facility Lease Payment Interest-ATP - 05 E 008 850 302 581 000	
ATP Building Lease - Interest	\$63,245
	\$63,245
Facility Lease Payments Principal DVLC - 05 E 009 850 302 580 000	
DVLC Building Lease - Principal	\$895,000
	\$895,000
Facility Lease Payment Interest DVLC - 05 E 009 850 302 581 000	
DVLC Building Lease - Interest	\$279,275
	\$279,275
Facility Lance Dayments Dringing CVLC 05 F 007 950 202 500 000	, _, , _, ,
Facility Lease Payments Principal-CVLC - 05 E 007 850 302 580 000 CVLC Building Lease - Principal	\$212,616
CVEC Building Lease - Fillicipal	\$212,616
	ΨZ1Z,010
Facility Lease Payment Interest-CVLC - 05 E 007 850 302 581 000	
CLVC Building Lease - Interest	\$17,616
	\$17,616
Total Capital Expenditures:	\$3,571,590
Total Suprial Exponentials.	ψ3,57 1,590

ISD 196 - Rosemount - Apple Valley - Eagan 2021-22 Preliminary Budget

Capital Budgets Contingency for Schools

Capital Expenditures Summary		
General Education Equipment Elementary	05 E 005 031 136 530 000	\$10,000
General Education Equipment Secondary	05 E 005 032 136 530 000	\$20,000
	Total Capital Expenditures:	\$30,000
apital Expenditures Detail		
General Education Equipment Elementary - 05 E 005	031 136 530 000	
Elementary Capital Contingency		\$10,000
		\$10,000
General Education Equipment Secondary - 05 E 005	032 136 530 000	
Secondary Capital Contingency		\$20,000
	-	\$20,000
		\$20,000

ISD 196 - Rosemount - Apple Valley - Eagan 2021-22 Preliminary Budget

Capital Budgets Contingency for Unplanned Expenses

Capital Expenditures Summary		
Building Equipment	05 E 005 850 134 530 000	\$200,000
	Total Capital Expenditures:	\$200,000
Capital Expenditures Detail		
Building Equipment - 05 E 005 850 134 530 000		
District Wide Capital Contingency - Unplanned Expenses		\$200,000
		\$200,000
	Total Capital Expenditures:	\$200,000

ISD 196 - Rosemount - Apple Valley - Eagan 2021-22 Preliminary Budget

Capital Budgets Curriculum Materials

pital Expenditures Summary		
Curriculum Textbooks Elementary	05 E 255 203 302 460 100	\$261,79
Curriculum Equipment Elementary	05 E 255 203 302 530 100	\$18,15
Curriculum Textbooks MTSS Secondary	05 E 255 209 302 460 200	\$228,00
Art Textbooks - Elementary	05 E 255 212 302 460 100	\$48,3
Art Textbooks - Secondary	05 E 255 212 302 460 200	\$69,2
Business - Instr SW - Secondary Ed	05 E 255 215 302 408 200	\$16,0
Curriclum English Language Learners Software License Fees	05 E 255 219 302 402 000	\$30,0
Curriculum English Language Learner Textbooks	05 E 255 219 302 460 000	\$23,0
Curriculum English Textbooks Secondary	05 E 255 220 302 460 200	\$112,2
Curriculum Foreign Language Textbooks Secondary	05 E 255 230 302 460 200	\$93,0
Health/Physical Education Textbooks Curriculum Gr K-12	05 E 255 240 302 460 000	\$102,8
Curriculum Mathematics Instr Software License Fees	05 E 255 256 302 402 000	\$184,0
Curriculum Mathematics Textbooks	05 E 255 256 302 460 000	\$61,0
Curriculum Mathematics Textbooks Secondary	05 E 255 256 302 460 200	\$254,0
Curriculum Natural Sciences Textbooks Elementary	05 E 255 260 302 460 100	\$25,0
Curriculum Natural Sciences Textbooks Secondary	05 E 255 260 302 460 200	\$940,9
Curriculum Magnet Equipment	05 E 255 262 302 530 000	\$20,0
Curriculum Social Sciences/Studies Textbooks Secondary	05 E 255 270 302 460 200	\$199,0
Curriculum Instr Software License Fees Secondary	05 E 255 610 302 402 200	\$33,2
Curriculum Software License Fees Consult/Dev	05 E 255 610 302 408 000	\$60,0
Curriculum Software License Fees Ele-Consult/Dev	05 E 255 610 302 408 100	\$137,3
Curriculum Software License Fees Sec-Consult/Dev	05 E 255 610 302 408 200	\$59,5
Curriculum Media Center Resources	05 E 255 620 302 470 000	\$188,5
Curriculum Media Center Resources Elementary	05 E 255 620 302 470 100	\$24,1
Curriculum Media Center Resources Secondary	05 E 255 620 302 470 200	\$34,6
Instructional Technology Elementary Clerk (Salary & Benefits)	05 E 255 630 302 xxx 000	\$59,3
	Total Capital Expenditures:	\$3,283,4
pital Expenditures Detail		
urriculum Textbooks Elementary - 05 E 255 203 302 460 100		
Units of Study Curriculum		\$39,6
Units of Study Curriculum		\$84,7
Units of Study Curriculum Growth in Elementary Classrooms - curricular resources		\$84,7 \$17,6
Units of Study Curriculum Growth in Elementary Classrooms - curricular resources Growth in Centerbase Classrooms - Units of Study		\$84,7 \$17,6 \$117,1
Units of Study Curriculum Growth in Elementary Classrooms - curricular resources Growth in Centerbase Classrooms - Units of Study Benchmark Phonics and Word		\$84,7 \$17,6 \$117,1 \$2,7
Units of Study Curriculum Growth in Elementary Classrooms - curricular resources Growth in Centerbase Classrooms - Units of Study Benchmark Phonics and Word Centerbase Classroom Libraries urriculum Equipment Elementary - 05 E 255 203 302 530 100		\$84,7 \$17,6 \$117,1 \$2,7 \$261,7
Units of Study Curriculum Growth in Elementary Classrooms - curricular resources Growth in Centerbase Classrooms - Units of Study Benchmark Phonics and Word Centerbase Classroom Libraries urriculum Equipment Elementary - 05 E 255 203 302 530 100 Growth in Elementary Classrooms - Easels, Rugs & Tables		\$84,7 \$17,6 \$117,1 \$2,7 \$261,7
Units of Study Curriculum Growth in Elementary Classrooms - curricular resources Growth in Centerbase Classrooms - Units of Study Benchmark Phonics and Word Centerbase Classroom Libraries urriculum Equipment Elementary - 05 E 255 203 302 530 100		\$84,7 \$17,6 \$117,1 \$2,7 \$261,7 9 \$13,2 \$4,9
Units of Study Curriculum Growth in Elementary Classrooms - curricular resources Growth in Centerbase Classrooms - Units of Study Benchmark Phonics and Word Centerbase Classroom Libraries urriculum Equipment Elementary - 05 E 255 203 302 530 100 Growth in Elementary Classrooms - Easels, Rugs & Tables		\$84,7 \$17,6 \$117,1 \$2,7 \$261,7 9 \$13,2 \$4,9
Units of Study Curriculum Growth in Elementary Classrooms - curricular resources Growth in Centerbase Classrooms - Units of Study Benchmark Phonics and Word Centerbase Classroom Libraries urriculum Equipment Elementary - 05 E 255 203 302 530 100 Growth in Elementary Classrooms - Easels, Rugs & Tables Growth in BAS Systems urriculum Textbooks MTSS Secondary - 05 E 255 209 302 466		\$84,7 \$17,6 \$117,1 \$2,7 \$261,7 \$13,2 \$4,9
Units of Study Curriculum Growth in Elementary Classrooms - curricular resources Growth in Centerbase Classrooms - Units of Study Benchmark Phonics and Word Centerbase Classroom Libraries urriculum Equipment Elementary - 05 E 255 203 302 530 100 Growth in Elementary Classrooms - Easels, Rugs & Tables Growth in BAS Systems urriculum Textbooks MTSS Secondary - 05 E 255 209 302 466 Textbooks for growth Units of Study - gr. 6-8		\$84,7 \$17,6 \$117,1 \$2,7 \$261,7 \$13,2 \$4,9 \$18,1
Units of Study Curriculum Growth in Elementary Classrooms - curricular resources Growth in Centerbase Classrooms - Units of Study Benchmark Phonics and Word Centerbase Classroom Libraries urriculum Equipment Elementary - 05 E 255 203 302 530 100 Growth in Elementary Classrooms - Easels, Rugs & Tables Growth in BAS Systems urriculum Textbooks MTSS Secondary - 05 E 255 209 302 460 Textbooks for growth Units of Study - gr. 6-8 Writing Workshop Mini-Lesson Resources for ELA/SPED/EL		\$84,7 \$17,6 \$117,1 \$2,7 \$261,7 \$13,2 \$4,9 \$18,1 \$66,5 \$18,0
Units of Study Curriculum Growth in Elementary Classrooms - curricular resources Growth in Centerbase Classrooms - Units of Study Benchmark Phonics and Word Centerbase Classroom Libraries urriculum Equipment Elementary - 05 E 255 203 302 530 100 Growth in Elementary Classrooms - Easels, Rugs & Tables Growth in BAS Systems urriculum Textbooks MTSS Secondary - 05 E 255 209 302 460 Textbooks for growth Units of Study - gr. 6-8 Writing Workshop Mini-Lesson Resources for ELA/SPED/EL Science resource library - gr. 6-8		\$84,7 \$17,6 \$117,1 \$2,7 \$261,7 \$13,2 \$4,9 \$18,1 \$66,5 \$18,0 \$28,5
Units of Study Curriculum Growth in Elementary Classrooms - curricular resources Growth in Centerbase Classrooms - Units of Study Benchmark Phonics and Word Centerbase Classroom Libraries urriculum Equipment Elementary - 05 E 255 203 302 530 100 Growth in Elementary Classrooms - Easels, Rugs & Tables Growth in BAS Systems urriculum Textbooks MTSS Secondary - 05 E 255 209 302 460 Textbooks for growth Units of Study - gr. 6-8 Writing Workshop Mini-Lesson Resources for ELA/SPED/EL		\$39,6 \$84,7 \$17,6 \$117,1 \$2,7 \$261,7 9 \$13,2 \$4,9 \$18,1 9 \$18,19 \$66,5 \$18,0 \$28,5 \$9,5

	-
Communications - gr. 7-8	\$76,000
Classroom Libraries - Striving Reader	\$6,000
Choice Book Libraries	\$14,000
	\$228,000
Art Textbooks - Elementary - 05 E 255 212 302 460 100	
Music (instrumental, vocal and general), Visual Arts, Media Arts materials	\$48,372
madio (modalmontal, vocal and general), vicadi vito, modia vito materialo	\$48,372
And Touth a dec. Occasional OF F 055 040 000 400 000	¥ 10,01 =
Art Textbooks - Secondary - 05 E 255 212 302 460 200	# 00.004
Music (instrumental, vocal and general), Visual Arts, Media Arts, Theater, and Dance materials	\$69,204
	\$69,204
Business - Instr SW - Secondary Ed - 05 E 255 215 302 408 200	
MOS 2019 for Business Education upgrade to align with curriculum	\$16,000
	\$16,000
Curriclum English Language Learners Software License Fees - 05 E 255 219 302 402 000	
Ellevation software	\$30,000
	\$30,000
O	400,000
Curriculum English Language Learner Textbooks - 05 E 255 219 302 460 000	# 40.000
Newcomer textbooks and materials	\$12,000
Content-Specific materials/textbooks to support English learners Assessment materials	\$4,000
Assessment materials	\$7,000
	\$23,000
Curriculum English Textbooks Secondary - 05 E 255 220 302 460 200	
HS Units of Study	\$90,718
Interactive Read Aloud Texts	\$17,500
Striving Readers	\$2,000
AL9 resource books	\$2,000
	\$112,218
Curriculum Foreign Language Textbooks Secondary - 05 E 255 230 302 460 200	
CIS Spanish textbooks/online subscription	\$90,000
World Language textbooks	\$3,000
	\$93,000
Health/Physical Education Textbooks Curriculum Gr K-12 - 05 E 255 240 302 460 000	
K-12 PE curricular textbooks/resources	\$88,182
K-12 Health curricular textbooks/resources	\$14,697
	\$102,879
Curriculum Mathematics Instr Software License Fees - 05 E 255 256 302 402 000	, , , ,
Dreambox	\$160,000
IXL	\$24,000
IAL	\$184,000
	\$104,000
Curriculum Mathematics Textbooks - 05 E 255 256 302 460 000	
Math resource books - gr. PreK-12	\$5,000
AVMR Updates and Kits - gr. K-8	\$56,000
	\$61,000
Curriculum Mathematics Textbooks Secondary - 05 E 255 256 302 460 200	
Textbooks for growth - gr. 6-12	\$4,000
Textbook online subscriptions - gr. 6-12	\$50,000
Post-secondary student materials (Precalculus, CAPS, AP Calc)	\$200,000
	\$254,000
Curriculum Natural Sciences Textbooks Elementary - 05 E 255 260 302 460 100	
Foss/Delta science kits	\$25,000
	720,000

	\$25,000
Curriculum Natural Sciences Textbooks Secondary - 05 E 255 260 302 460 200	4=0,000
Textbooks for growth - gr. 6-12	\$4,000
Textbook online subscriptions - gr. 6-12	\$80,000
Science online database - Cengage	\$6,900
Secondary Science Curriculum - gr. 6 & 9	\$680,000
AP & CIS Science courses	\$170,000
	\$940,900
Curriculum Magnet Equipment - 05 E 255 262 302 530 000	
Equipment and materials for magnet schools	\$20,000
Equipment and materials for magnet sorroots	\$20,000
	\$20,000
Curriculum Social Sciences/Studies Textbooks Secondary - 05 E 255 270 302 460 200	***
AP Psychology textbook online subscription	\$43,243
AP Euro online subscription - A History of Western Society	\$10,394
Social Studies online subscription - United States History Survey	\$5,494
Social Studies online subscription - American History of our Nation	\$32,215
Global Studies online subscription - World Cultures and Geography	\$51,000
Psychology online subscription - Understanding Psychology text	\$1,941
Minnesota Studies E-book subscription - gr. 6	\$54,730
	\$199,017
Curriculum Instr Software License Fees Secondary - 05 E 255 610 302 402 200	
Naiku subscription cost for formative assessment software	\$33,285
	\$33,285
Curriculum Software License Fees Consult/Dev - 05 E 255 610 302 408 000	
Frontline Employee Evaluation Management subscription	\$60,000
Trentime Employee Evaluation Management easemption	\$60,000
	Ψ00,000
Curriculum Software License Fees Ele-Consult/Dev - 05 E 255 610 302 408 100	* • • • • • • • • • • • • • • • • • • •
Northstar online management system - gr. K-8	\$137,340
	\$137,340
Curriculum Software License Fees Sec-Consult/Dev - 05 E 255 610 302 408 200	
Adobe licenses for MS Tech Education	\$15,000
Turnitin formative assessment software	\$44,510
	\$59,510
Curriculum Media Center Resources - 05 E 255 620 302 470 000	
Newsela Essentials/Newsela ELA online resources	\$85,499
Fountas and Pinnell leveling system	\$2,500
Online Resources - gr. K-12	\$82,000
US History in context	\$10,700
World History in context	\$7,900
World Filotory in Context	\$188,599
	Ψ100,000
Curriculum Media Center Resources Elementary - 05 E 255 620 302 470 100	
Media resources - gr. K-5	\$24,186
	\$24,186
Curriculum Media Center Resources Secondary - 05 E 255 620 302 470 200	
Media resources - gr. 6-12	\$34,602
·	\$34,602
Instructional Technology Flomentony Clark (Calamy 9 Benefits). 05 E 355 030 300 000	,
Instructional Technology Elementary Clerk (Salary & Benefits) - 05 E 255 630 302 xxx 000	
Kjersti Manty, Elementary Tech Support Clerk	\$59,353 \$59,353
	\$55,353
	s: \$3,283,414

ISD 196 - Rosemount - Apple Valley - Eagan 2021-22 Preliminary Budget

Capital Budgets District Support Departments

Capital Expenditures Summary		
Mail Services Equipment	05 E 035 125 302 530 000	\$9,000
Graphics Computer-Technology Hardware Rental	05 E 035 120 302 380 000	\$26,343
Graphics Technology Devices	05 E 035 120 302 465 000	\$2,199
Graphics Equipment	05 E 035 120 302 530 000	\$5,484
Central Receiving-Technology Hardware Rental	05 E 035 150 302 380 000	\$1,500
Central Receiving Equipment	05 E 035 150 302 530 000	\$240,000
Teaching & Learning Equipment	05 E 055 610 302 530 000	\$15,438
Transportation Computer-Technology Hardware Rental	05 E 035 760 302 380 000	\$3,000
Transportation Bldg Acquisition/Improvements	05 E 035 760 302 520 000	\$3,700
Transportation Equipment	05 E 035 760 302 530 000 05 E 035 810 302 530 000	\$10,500
Facilities and Grounds Equipment		\$490,500
Canital Expanditures Datail	Total Capital Expenditures:	\$807,664
Capital Expenditures Detail		
Mail Services Equipment - 05 E 035 125 302 530 000 Pitney Bowles Postage Machine		\$9,000
Fittiey bowles Fostage Machine		\$9,000 \$9,000
		ψ3,000
Graphics Computer-Technology Hardware Rental - 05 E 035	5 120 302 380 000	400.040
Printer/Copier Leases		\$26,343
		\$26,343
Graphics Technology Devices - 05 E 035 120 302 465 000		
16-inch MacBook Pro		\$2,199
		\$2,199
Graphics Equipment - 05 E 035 120 302 530 000		
Anti-Fatigue Mats		\$999
Shrink Wrap Repairs & Maintenance		\$500
Print Shop Equipment Maintenance		\$3,985
		\$5,484
Central Receiving-Technology Hardware Rental - 05 E 035 1	50 302 380 000	
Copier/Printer Lease Rental	33 332 333 333	\$1,500
		\$1,500
Control Describing Equipment 05 F 005 450 000 500 000		¥ -,-••
Central Receiving Equipment - 05 E 035 150 302 530 000 Security System Equipment Upgrades		\$50,000
Visitor Management System Upgrades		\$50,000 \$150,000
Delivery Van		\$40,000
Bonvory van		\$240,000
Tarakina 0 I samina Emilian et acceptato 000 500 500		γ = .0,000
Teaching & Learning Equipment - 05 E 055 610 302 530 000		ው ር ፫ርር
Color Copiers (2)		\$9,500
Macintosh Laptops (2) Standing Desk for Literacy Specialist		\$2,088 \$1,850
Monitor for Curriculum Room		\$2,000
Monitor for Guinealum Noom	-	\$15,438
Transportation Computer Technology Hardware Parts 05	E 025 760 202 200 000	Ψ10,400
Transportation Computer-Technology Hardware Rental - 05 Copy Machine Lease	E 039 / 60 302 360 000	\$3,000
Copy Machine Lease		φ3,000

	\$3,000
Transportation Bldg Acquisition/Improvements - 05 E 035 760 302 520 000	
Link Heaters to Single Control at DSCA	\$1,975
Power & Cord Installations	\$1,725
	\$3,700
Transportation Equipment - 05 E 035 760 302 530 000	
Angled Snow Blade Attachment	\$3,500
Snow Blower Attachment	\$7,000
Onow Blower Attackment	\$10,500
Facilities and Crounds Equipment OF F 025 940 202 520 000	, ,
Facilities and Grounds Equipment - 05 E 035 810 302 530 000	#40.00 (
(2) Boiler Cleaning Guns - Sam-3-30 Kit	\$10,000
(2) Ladder Racks for Vans	\$4,000
(2) Pulley Alignment Tool	\$4,50
(3) Digital Refrigeration Gauges - Yellow Jacket 67023	\$2,20
(3) Electric winch	\$600
(7) 3/4 ton dead falls	\$1,000
General Custodial Equipment	\$60,000
C-Cure Annual Software Licensed	\$11,000
Hydronic Manometer	\$3,50
Large Hammer Drill	\$1,20
Press Rings for the Pro-press - Press rings- Item # 27423 & 27428	\$3,000
835 Gator	\$14,800
Dump Truck with Plow and Sander	\$97,00
John Deere 1585 mower with attachments	\$110,000
Small welder	\$1,70
Tire changer	\$7,000
Tractor w/loader	\$54,000
Tree Chipper	\$60,000
Used 4x4 Pickup w/ Plow	\$45,000
	\$490,500
Total Capital Expenditures:	\$807,664

ISD 196 - Rosemount - Apple Valley - Eagan 2021-22 Preliminary Budget

Capital Budgets Major Maintenance/Special Projects

Capital Expenditures Summary		
Major Maintenance Site/Grounds Improvements-NV	05 E 106 854 302 510 000	\$30,000
Major Maintenance Site/Grounds Improvements-EL	05 E 121 854 302 510 000	\$7,500
Major Maintenance Site/Grounds Improvements-RHS	05 E 338 854 302 510 000	\$30,000
Major Maintenance Building Acquisition/Improvemen	05 E 005 854 302 520 000	\$16,000
Major Maintenance Building Acquisition/Improvemen-AVHS	05 E 397 854 302 520 000	\$5,000
Major Maintenance Building Acquisition/Improvemen-EP	05 E 114 854 302 520 000	\$8,773
Major Maintenance Building Acquisition/Improvemen-OR	05 E 120 854 302 520 000	\$50,000
Major Maintenance Building Acquisition/Improvemen-PW	05 E 118 854 302 520 000	\$15,000
Major Maintenance Building Acquisition/Improvemen-RHS	05 E 338 854 302 520 000	\$7,000
Major Maintenance Building Acquisition/Improvemen-SES	05 E 360 854 302 520 000	\$4,000
Major Maintenance Building Acquisition/Improvement-DHMS	05 E 225 854 302 520 000	\$2,200
Major Maintenance Building Acquisition/Improvement-RMS	05 E 239 854 302 520 000	\$8,745
Major Maintenance Equipment-AVHS	05 E 397 854 302 530 000	\$35,000
Major Maintenance Equipment-DHMS	05 E 225 854 302 530 000	\$23,600
Major Maintenance Equipment-EVHS	05 E 388 854 302 530 000	\$1,200
Major Maintenance Equipment-OR	05 E 120 854 302 530 000	\$20,000
Major Maintenance Equipment-SHMS	05 E 293 854 302 530 000	\$5,000
Major Maintenance Equipment-WL	05 E 117 854 302 530 000	\$11,000
	Total Capital Expenditures:	\$280,018
Capital Expenditures Detail		
Major Maintenance Site/Grounds Improvements-NV - 05 E 10	3 854 302 510 000	
Outdoor Field Construction	3 3 3 4 3 3 2 3 1 3 3 3 3	\$30,000
		\$30,000
Major Majortananaa Sita/Craunda Immusiamanta El DE E 404	054 202 540 000	*******
Major Maintenance Site/Grounds Improvements-EL - 05 E 121 Asphalt Transition Construction		
	034 302 310 000	\$7,500
Aspiral Transition Construction		\$7,500 \$7,500
		\$7,500 \$7,500
Major Maintenance Site/Grounds Improvements-RHS - 05 E 3		\$7,500
		\$7,500 \$30,000
Major Maintenance Site/Grounds Improvements-RHS - 05 E 3		\$7,500
Major Maintenance Site/Grounds Improvements-RHS - 05 E 3	38 854 302 510 000 —	\$7,500 \$30,000
Major Maintenance Site/Grounds Improvements-RHS - 05 E 3 Irrigation Upgrades - South Side of Stadium	38 854 302 510 000 —	\$7,500 \$30,000
Major Maintenance Site/Grounds Improvements-RHS - 05 E 3 Irrigation Upgrades - South Side of Stadium Major Maintenance Building Acquisition/Improvemen - 05 E 0	38 854 302 510 000 —	\$7,500 \$30,000 \$30,000 \$16,000
 Major Maintenance Site/Grounds Improvements-RHS - 05 E 3 Irrigation Upgrades - South Side of Stadium Major Maintenance Building Acquisition/Improvemen - 05 E 0 Flag, Pole and Signage for ATP Building 	38 854 302 510 000 — 05 854 302 520 000	\$7,500 \$30,000 \$30,000
Major Maintenance Site/Grounds Improvements-RHS - 05 E 3 Irrigation Upgrades - South Side of Stadium Major Maintenance Building Acquisition/Improvemen - 05 E 0 Flag, Pole and Signage for ATP Building Major Maintenance Building Acquisition/Improvemen-AVHS -	38 854 302 510 000 — 05 854 302 520 000	\$7,500 \$30,000 \$30,000 \$16,000 \$16,000
 Major Maintenance Site/Grounds Improvements-RHS - 05 E 3 Irrigation Upgrades - South Side of Stadium Major Maintenance Building Acquisition/Improvemen - 05 E 0 Flag, Pole and Signage for ATP Building 	38 854 302 510 000 — 05 854 302 520 000	\$7,500 \$30,000 \$30,000 \$16,000 \$16,000
 Major Maintenance Site/Grounds Improvements-RHS - 05 E 3 Irrigation Upgrades - South Side of Stadium Major Maintenance Building Acquisition/Improvemen - 05 E 0 Flag, Pole and Signage for ATP Building Major Maintenance Building Acquisition/Improvemen-AVHS - Update Access to Roof in Back Parking Lot 	38 854 302 510 000	\$7,500 \$30,000 \$30,000 \$16,000 \$16,000
 Major Maintenance Site/Grounds Improvements-RHS - 05 E 3 Irrigation Upgrades - South Side of Stadium Major Maintenance Building Acquisition/Improvemen - 05 E 0 Flag, Pole and Signage for ATP Building Major Maintenance Building Acquisition/Improvemen-AVHS - Update Access to Roof in Back Parking Lot Major Maintenance Building Acquisition/Improvemen-EP - 05 	38 854 302 510 000	\$7,500 \$30,000 \$30,000 \$16,000 \$16,000 \$5,000 \$5,000
 Major Maintenance Site/Grounds Improvements-RHS - 05 E 3 Irrigation Upgrades - South Side of Stadium Major Maintenance Building Acquisition/Improvemen - 05 E 0 Flag, Pole and Signage for ATP Building Major Maintenance Building Acquisition/Improvemen-AVHS - Update Access to Roof in Back Parking Lot 	38 854 302 510 000	\$7,500 \$30,000 \$30,000 \$16,000 \$16,000 \$5,000 \$5,000
 Major Maintenance Site/Grounds Improvements-RHS - 05 E 3 Irrigation Upgrades - South Side of Stadium Major Maintenance Building Acquisition/Improvemen - 05 E 0 Flag, Pole and Signage for ATP Building Major Maintenance Building Acquisition/Improvemen-AVHS - Update Access to Roof in Back Parking Lot Major Maintenance Building Acquisition/Improvemen-EP - 05 	38 854 302 510 000	\$7,500 \$30,000 \$30,000 \$16,000 \$16,000 \$5,000 \$5,000
 Major Maintenance Site/Grounds Improvements-RHS - 05 E 3 Irrigation Upgrades - South Side of Stadium Major Maintenance Building Acquisition/Improvemen - 05 E 0 Flag, Pole and Signage for ATP Building Major Maintenance Building Acquisition/Improvemen-AVHS - Update Access to Roof in Back Parking Lot Major Maintenance Building Acquisition/Improvemen-EP - 05 Handicap Accessible Door Openers 	38 854 302 510 000 05 854 302 520 000 05 E 397 854 302 520 000 E 114 854 302 520 000	\$7,500 \$30,000 \$30,000 \$16,000 \$16,000 \$5,000 \$5,000
 Major Maintenance Site/Grounds Improvements-RHS - 05 E 3 Irrigation Upgrades - South Side of Stadium Major Maintenance Building Acquisition/Improvemen - 05 E 0 Flag, Pole and Signage for ATP Building Major Maintenance Building Acquisition/Improvemen-AVHS - Update Access to Roof in Back Parking Lot Major Maintenance Building Acquisition/Improvemen-EP - 05 	38 854 302 510 000 05 854 302 520 000 05 E 397 854 302 520 000 E 114 854 302 520 000	\$7,500 \$30,000 \$30,000 \$16,000 \$16,000 \$5,000 \$5,000
 Major Maintenance Site/Grounds Improvements-RHS - 05 E 3 Irrigation Upgrades - South Side of Stadium Major Maintenance Building Acquisition/Improvemen - 05 E 0 Flag, Pole and Signage for ATP Building Major Maintenance Building Acquisition/Improvemen-AVHS - Update Access to Roof in Back Parking Lot Major Maintenance Building Acquisition/Improvemen-EP - 05 Handicap Accessible Door Openers Major Maintenance Building Acquisition/Improvemen-OR - 05 	38 854 302 510 000 05 854 302 520 000 05 E 397 854 302 520 000 E 114 854 302 520 000	\$7,500 \$30,000 \$30,000 \$16,000 \$16,000 \$5,000 \$5,000 \$8,773 \$8,773
 Major Maintenance Site/Grounds Improvements-RHS - 05 E 3 Irrigation Upgrades - South Side of Stadium Major Maintenance Building Acquisition/Improvemen - 05 E 0 Flag, Pole and Signage for ATP Building Major Maintenance Building Acquisition/Improvemen-AVHS - Update Access to Roof in Back Parking Lot Major Maintenance Building Acquisition/Improvemen-EP - 05	38 854 302 510 000 05 854 302 520 000 05 E 397 854 302 520 000 E 114 854 302 520 000 E 120 854 302 520 000	\$7,500 \$30,000 \$30,000 \$16,000 \$16,000 \$5,000 \$5,000 \$8,773 \$8,773
 Major Maintenance Site/Grounds Improvements-RHS - 05 E 3 Irrigation Upgrades - South Side of Stadium Major Maintenance Building Acquisition/Improvemen - 05 E 0 Flag, Pole and Signage for ATP Building Major Maintenance Building Acquisition/Improvemen-AVHS - Update Access to Roof in Back Parking Lot Major Maintenance Building Acquisition/Improvemen-EP - 05 Handicap Accessible Door Openers Major Maintenance Building Acquisition/Improvemen-OR - 05 	38 854 302 510 000 05 854 302 520 000 05 E 397 854 302 520 000 E 114 854 302 520 000 E 120 854 302 520 000	\$7,500 \$30,000 \$30,000 \$16,000 \$16,000 \$5,000 \$5,000 \$8,773 \$8,773

		\$15,000
Major Maintenance Building Acquisition/Improvemen-RHS - 05 E 33	8 854 302 520 000	
Downspouts for Main Canopy		\$7,000
		\$7,000
Major Maintenance Building Acquisition/Improvemen-SES - 05 E 360	0 854 302 520 000	
Slop Sink in Zoology Room	0 004 002 020 000	\$4,000
olop olink in Zoology Nooth		\$4,000
		Ψ-1,000
Major Maintenance Building Acquisition/Improvement-DHMS - 05 E	225 854 302 520 000	40.000
J218 Wall Construction		\$2,200
		\$2,200
Major Maintenance Building Acquisition/Improvement-RMS - 05 E 23	39 854 302 520 000	
Interior Wall Construction - Art, 6th Grade Science, Rooms 20A & 20D)	\$8,745
		\$8,745
Major Maintenance Equipment-AVHS - 05 E 397 854 302 530 000		
New Grand Piano - Theatre		\$35,000
		\$35,000
Maior Maintanana Frankowski DUMO OF FOOF OF A 200 FOO 200		,,,,,,
Major Maintenance Equipment-DHMS - 05 E 225 854 302 530 000 Bike Rack for North End		£1 600
Wrestling Mat(s)		\$1,600 \$22,000
wresting wat(s)		\$23,600
		\$23,600
Major Maintenance Equipment-EVHS - 05 E 388 854 302 530 000		
Snow Extension Hitch Mount Utility Spreader \$1,200		\$1,200
		\$1,200
Major Maintenance Equipment-OR - 05 E 120 854 302 530 000		
Projector, Sound System, and Screen		\$20,000
		\$20,000
Major Maintenance Equipment-SHMS - 05 E 293 854 302 530 000		
VAV Boxes for Rooms 59 & 60		\$5,000
VAV Boxes for Rooms 55 & 60		\$5,000
		ψ3,000
Major Maintenance Equipment-WL - 05 E 117 854 302 530 000		
Toter Lift with Tote Barrels		\$11,000
		\$11,000
Tota	Il Capital Expenditures:	\$280,018
1000	Japitai Experiantai voi	Ψ200,010

ISD 196 - Rosemount - Apple Valley - Eagan 2021-22 Preliminary Budget

Capital Budgets Skyward, Infinite Campus, & Sourcewell Licenses

Capital Expenditures Summary		
Technology Support Data Processing / License Fees	05 E 035 145 302 316 000	\$250,000
Technology Support Data Processing / License Fees	05 E 035 145 302 408 000	\$380,000
	Total Capital Expenditures:	\$630,000
apital Expenditures Detail		
Technology Support Data Processing / License Fees - 05	E 035 145 302 316 000	
Sourcewell Fees: ICUE, Cognos, Keep Certified		\$250,000
		\$250,000
Fechnology Support Data Processing / License Fees - 05	E 035 145 302 408 000	
Skyward & Infinite Campus Licensing Fees		\$380,000
		\$380,000
	Total Capital Expenditures:	\$630,000

Section IV

Long-Term Facilities Maintenance (LTFM)



ISD 196 - Rosemount - Apple Valley - Eagan 2021-22 Preliminary Budget

Long Term Facilities Maintenance

Capital Expenditures Summary		
LTFM H&S-Physical Hazards	13 E 005 865 347 305 000	\$100,000
LTFM H&S-Physical Hazards	13 E 005 865 347 401 000	\$90,000
LTFM H&S-Other Hazardous Materials	13 E 005 865 349 305 000	\$50,000
LTFM H&S-Other Hazardous Materials	13 E 005 865 349 520 000	\$20,000
LTFM H&S-Other Hazardous Materials	13 E 005 865 349 820 000	\$5,000
LTFM H&S-Environmental H&S	13 E 005 865 352 305 000	\$51,839
LTFM H&S-Environmental H&S	13 E 005 865 352 401 000	\$50,000
LTFM H&S-Environmental H&S	13 E 005 865 352 408 000	\$10,000
LTFM H&S-Asbestos Remv & Encaps	13 E 005 865 358 520 000	\$80,000
LTFM H&S-Fire Safety	13 E 005 865 363 305 000	\$125,000
LTFM H&S-Fire Safety	13 E 005 865 363 401 000	\$50,000
LTFM H&S-Fire Safety	13 E 005 865 363 520 000	\$125,000
Bldg Acq/Imprv-Accessibility	13 E 005 865 367 520 000	\$50,000
Bldg Acq/Imprv-Walls	13 E 005 865 368 520 000	\$1,000,000
Bldg Acq/Imprv-Electrical	13 E 005 865 370 520 000	\$300,000
Bldg Acq/Imprv-Other	13 E 005 865 369 520 000	\$1,200,000
Bldg Acq/Imprv-Floor	13 E 005 865 379 520 000	\$1,100,000
Bldg Acq/Imprv-Paint	13 E 005 865 379 520 000	\$400,000
Bldg Acq/Imprv-Mechanical Systems	13 E 005 865 380 520 000	\$2,000,000
Bldg Acq/Imprv-Plumb	13 E 005 865 381 520 000	\$200,000
Bldg Acq/Imprv-Roofing	13 E 005 865 383 520 000	\$2,500,000
Site Ground Imprv-Grounds	13 E 005 865 384 520 000	\$600,000
Site Ground Imprv-Hardscape	13 E 005 865 384 520 000	\$1,200,000
Contracted Services-Prof Svcs	13 E 009 865 382 305 000	\$263,795
LTFM Salaries and Benefits	13 E 005 865 352 xxx 000	\$168,161
LTFM Salaries and Benefits	13 E 060 865 382 xxx 000	\$161,205
	Total Capital Expenditures:	\$11,900,000
Capital Expenditures Detail		
LTFM H&S-Physical Hazards - 13 E 005 865 347 305 000		
Contracted Services		\$100,000
	_	\$100,000
LTFM H&S-Physical Hazards - 13 E 005 865 347 401 000		
General Supplies		\$90,000
Comoral Cappings	_	\$90,000
		Ψου,σου
LTFM H&S-Other Hazardous Materials - 13 E 005 865 34	9 305 000	
Contracted Services	_	\$50,000
		\$50,000
LTFM H&S-Other Hazardous Materials - 13 E 005 865 34	9 520 000	
Bldg Acq Imprv-DWide		\$20,000
	-	\$20,000
LTFM LISC Other Herendeus Metariale 42 F 005 005 24	0.000.000	. ,
LTFM H&S-Other Hazardous Materials - 13 E 005 865 34	∃ 0∠U UUU	<u> </u>
Dues & Membership	<u> </u>	\$5,000
		\$5,000
LTFM H&S-Environmental H&S - 13 E 005 865 352 305 0	00	

	,
Contracted Services	\$51,839
	\$51,839
LTFM H&S-Environmental H&S - 13 E 005 865 352 401 000	
Gen Supplies	\$50,000
	\$50,000
LTFM H&S-Environmental H&S - 13 E 005 865 352 408 000	
Non Instr Sftwr	\$10,000
	\$10,000
LTFM H&S-Asbestos Remv & Encaps - 13 E 005 865 358 520 000	
Asbestos Remov & Encap	\$80,000
	\$80,000
LTFM H&S-Fire Safety - 13 E 005 865 363 305 000	
Contracted Services	\$125,000
	\$125,000
LTFM H&S-Fire Safety - 13 E 005 865 363 401 000	, ,,,,,,
Gen Supplies	\$50,000
Gen Supplies	\$50,000
	\$30,000
LTFM H&S-Fire Safety - 13 E 005 865 363 520 000	0405.000
Bldg Acq Imprv-DWide	\$125,000
	\$125,000
Bldg Acq/Imprv-Accessibility - 13 E 005 865 367 520 000	
Accessibility	\$50,000
	\$50,000
Bldg Acq/Imprv-Walls - 13 E 005 865 368 520 000	
DWide Walls	\$1,000,000
	\$1,000,000
Bldg Acg/Imprv-Electrical - 13 E 005 865 370 520 000	
Bldg Acq Imprv DWide	\$300,000
	\$300,000
Bldg Acq/Imprv-Other - 13 E 005 865 369 520 000	
Clocks, PA, gyms, pools, elev, theater, intr doors	\$1,200,000
5.55.16, 171, gyme, pos.6, 5.61, a.oate., ma ass.5	\$1,200,000
Dida A ca/lasara Floor 42 F 005 005 270 520 000	,, ,,,,
Bldg Acq/Imprv-Floor - 13 E 005 865 379 520 000 Flooring	\$1,100,000
1 looting	\$1,100,000
	ψ1,100,000
Bldg Acq/Imprv-Paint - 13 E 005 865 379 520 000	\$400.000
Paint, ceiling tile	\$400,000 \$400,000
	\$400,000
Bldg Acq/Imprv-Mechanical Systems - 13 E 005 865 380 520 000	
Districtwide HVAC	\$2,000,000
	\$2,000,000
Bldg Acq/Imprv-Plumb - 13 E 005 865 381 520 000	
Districtwide Plumbing	\$200,000
	\$200,000
Bldg Acq/Imprv-Roofing - 13 E 005 865 383 520 000	
Districtwide Roofing	\$2,500,000
- -	\$2,500,000
Site Ground Imprv-Grounds - 13 E 005 865 384 520 000	
one Ground Impre-Grounds - 13 E 000 000 304 020 000	

Grounds, fencing, playgrounds		\$600,000
	-	\$600,000
Site Ground Imprv-Hardscape - 13 E 005 865 384 520 000		
Hardscape		\$1,200,000
	-	\$1,200,000
Contracted Services-Prof Svcs - 13 E 009 865 382 305 000		
Contracted Services		\$263,795
	-	\$263,795
LTFM Salaries and Benefits - 13 E 005 865 352 xxx 000		
Salaries and Benefits		\$168,161
	-	\$168,161
LTFM Salaries and Benefits - 13 E 060 865 382 xxx 000		
Salaries & Benefits		\$161,205
	-	\$161,205
	Total Capital Expenditures:	\$11,900,000



